

# 315 Hydraulic Excavator

# **Technical Specifications**

Configurations and features may vary by region. Please consult your Cat® dealer for availability in your area.

#### **Table of Contents**

Specifications3	Major Component Weights	5
Engine	Dimensions	6
Swing Mechanism	Working Ranges and Forces	
Weights	Blade Working Ranges	8
Track	Bucket Specifications and Compatibility	9
Drive	Attachments Offering Guide	10
Hydraulic System3	Standard and Optional Equipment	11
Service Refill Capacities	Dealer Installed Kits and Attachments	13
Standards		
Sound Performance	Cab Options	14
Weights and Ground Pressures	315 Environmental Declaration	15
15 Hydraulic Excavator — Forestry Configuratio Key Features and Benefits16	Standards	
Key Features and Benefits	StandardsSound Performance	17
Key Features and Benefits	Standards Sound Performance Weights and Ground Pressures	17
Key Features and Benefits16Specifications17Engine17	Standards. Sound Performance. Weights and Ground Pressures Major Component Weights.	17 18 19
Key Features and Benefits16Specifications17Engine.17Swing Mechanism.17	Standards. Sound Performance. Weights and Ground Pressures. Major Component Weights. Dimensions.	17 18 19
Specifications17Engine.17Swing Mechanism.17Weights.17	Standards Sound Performance Weights and Ground Pressures Major Component Weights Dimensions Working Ranges and Forces	
Key Features and Benefits16Specifications17Engine.17Swing Mechanism.17	Standards. Sound Performance. Weights and Ground Pressures. Major Component Weights. Dimensions.	
Key Features and Benefits16Specifications17Engine.17Swing Mechanism.17Weights.17	Standards Sound Performance Weights and Ground Pressures Major Component Weights Dimensions Working Ranges and Forces	

(continued on next page)



# **315 Hydraulic Excavator Table of Contents**

### **Table of Contents (continued)**

Key Features and Benefits	26	Standards	
Specifications	27	Sound Performance	28
Swing Mechanism		Dimensions	
Drive		Standard and Optional Equipment  Dealer Installed Kits and Attachments	
Service Refill Capacities			
315 Hydraulic Excavator – Tunneli		ion	
315 Hydraulic Excavator — Tunneli Key Features and Benefits	ng Configurat	Standards	
315 Hydraulic Excavator – Tunneli	ng Configurat	Standards	

Engine		
Engine Model	Cat® C3.6	
Net Power		
ISO 9249	80.9 kW	108 hp
ISO 9249 (DIN)	110 hp (metr	ic)
Engine Power		
ISO 14396	82 kW	110 hp
ISO 14396 (DIN)	111 hp (metr	ic)
Bore	98 mm	4 in
Stroke	120 mm	5 in
Displacement	3.6 L	220 in <sup>3</sup>
Biodiesel Capability	Up to B20 <sup>(1)</sup>	

- Meets U.S. EPA Tier 4 Final, EU Stage V, and Japan 2014 emission standards.
- No engine power derating required below 3000 m (9,840 ft) altitude.
- Advertised power is tested per the specified standard in effect at the time of manufacture.
- Net power advertised is the power available at the flywheel when the engine is equipped with fan, air intake system, exhaust system and alternator.
- Engine speed at 2,400 rpm.

Operating Weight

- (1)Cat diesel engines are required to use ULSD (ultra-low sulfur diesel fuel with 15 ppm of sulfur or less) or ULSD blended with the following lower-carbon intensity fuels up to:
  - ✓ 20% biodiesel FAME (fatty acid methyl ester)\*
  - ✓ 100% renewable diesel, HVO (hydrogenated vegetable oil) and GTL (gas-to-liquid) fuels

Refer to guidelines for successful application. Please consult your Cat dealer or "Caterpillar Machine Fluids Recommendations" (SEBU6250) for details.

\*Engines with no aftertreatment devices can use higher blends, up to 100% biodiesel.

# Swing Mechanism Swing Speed 12.0 rpm Maximum Swing Torque 35 kN⋅m 25,815 lbf-ft Weights

13 300 kg

29,300 lb

Standard undercarriage, Reach boom, R2.5 (8'2") stick, GDX 0.52 m³ (0.68 yd³) bucket, 500 mm (20") triple grouser shoes and 2.53 mt (5,580 lb) counterweight.

Track		
Optional Track Shoes Width	500 mm	20 in
Optional Track Shoes Width	600 mm	24 in
Optional Track Shoes Width	700 mm	28 in
Number of Shoes (each side)	43	
Number of Track Rollers (each side)	6	
Number of Carrier Rollers (each side)	1	

Drive		
Gradeability	35°/70%	
Maximum Travel Speed	5.6 km/h	3.5 mph
Maximum Drawbar Pull	129 kN	29,000 lbf
Hydraulic System		
Main System – Maximum Flow – Implement	276 L/min	73 gal/min
Maximum Pressure – Equipment – Normal	35 000 kPa	5,075 psi
Maximum Pressure – Travel	35 000 kPa	5,075 psi
Maximum Pressure – Swing	26 000 kPa	3,770 psi
Boom Cylinder – Bore	105 mm	4 in
Boom Cylinder – Stroke	1023 mm	40 in
Stick Cylinder – Bore	115 mm	5 in
Stick Cylinder – Stroke	1147 mm	45 in
Bucket Cylinder – Bore	95 mm	4 in
Bucket Cylinder – Stroke	939 mm	37 in
Service Refill Capacities		
Fuel Tank Capacity	187 L	49 gal
Cooling System	15 L	4 gal
Engine Oil	8 L	2 gal
Final Drive (each)	3 L	1 gal
Hydraulic System (including tank)	85 L	22.5 gal
Hydraulic Tank	72 L	19 gal
Diesel Exhaust Fluid (DEF) Tank	21 L	6 gal
Ctandanda		

Standards	
Brakes	ISO 10265:2008
Cab/ROPS	ISO 12117-2:2008
Cab/FOGS	ISO 10262:1998

Sound Performance		
ISO 6395:2008 (external)	101 dB(A)	
ISO 6396:2008 (inside cab)	71 dB(A)	

- When properly installed and maintained, the cab offered by Caterpillar, when tested with doors and windows closed according to ANSI/SAE J1166 OCT98, meets OSHA and MSHA requirements for operator sound exposure limits in effect at time of manufacture.
- Hearing protection may be needed when operating with an open operator station and cab (when not properly maintained or doors/ windows open) for extended periods or in a noisy environment.

## **Weights and Ground Pressures**

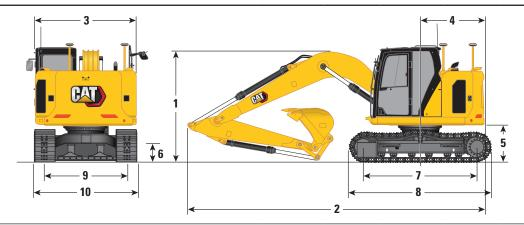
		m (20") user Shoes	500 mm (20") Rubber Track Shoes				700 mm (28") Triple Grouser Shoes	
	Weight	Ground Pressure	Weight	Ground Pressure	Weight	Ground Pressure	Weight	Ground Pressure
Base Machine Configurations	kg (lb)	kPa (psi)	kg (lb)	kPa (psi)	kg (lb)	kPa (psi)	kg (lb)	kPa (psi)
Base Frame with Track Rollers and Carrier Rollers								
2.53 mt (5,580 lb) Counterweight + Standard Undercarriage Base Machine								
Reach Boom + R2.5 (8'2") Stick + 0.52 m <sup>3</sup> (0.68 yd <sup>3</sup> ) GDX Bucket	13 300 (29,300)	43.1 (6.2)	13 400 (29,500)	43.4 (6.3)	13 500 (29,800)	36.4 (5.3)	13 700 (30,200)	31.7 (4.6)
Power Offset Boom + R2.2 (7'3") Stick + 0.45 m <sup>3</sup> (0.59 yd <sup>3</sup> ) GDX Bucket + Blade	15 100 (33,300)	49.9 (7.2)	15 200 (33,500)	49.2 (7.1)	15 400 (80,700)	41.5 (6.0)	15 600 (34,400)	36.1 (5.2)
3.83 mt (8,440 lb) Counterweight + Standard Undercarriage Base Machine								
Reach Boom + R3.0 (9'10") Stick + 0.52 m <sup>3</sup> (0.68 yd <sup>3</sup> ) GDX Bucket	14 600 (32,200)	47.3 (6.9)	14 800 (32,600)	47.9 (6.9)	14 900 (32,800)	43.4 (6.3)	15 100 (33,300)	34.9 (5.1)

All operating weights include a 90% fuel tank with 75 kg (165 lb) operator.

## **Major Component Weights**

	kg	lb
Base Machine Weight: including upper frame, standard undercarriage, counterweight, without boom, stick, bucket, boom cylinders, stick cylinder, bucket cylinders, tracks, blade, without 90% fuel tank, operator		
With 2.53 mt (5,580 lb) Counterweight	9320	20,500
With 2.53 mt (5,580 lb) Counterweight and Blade Compatible	9630	21,200
With 3.83 mt (8,440 lb) Counterweight	10 610	23,400
With 3.83 mt (8,440 lb) Counterweight and Blade Compatible	10 930	24,100
Track Shoes:		
500 mm (20") Triple Grouser Track Shoes	1440	3,170
500 mm (20") Rubber Track Shoes	1560	3,440
600 mm (24") Triple Grouser Track Shoes	1690	3,730
700 mm (28") Triple Grouser Track Shoes with Additional Steps	1890	4,150
Two Boom Cylinders	240	530
Weight of 90% Fuel Tank and 75 kg (165 lb) Operator	210	460
Blades (without lines, cylinders, frame modifications):		
2500 mm (8'2") Blade for use with 500 mm (20") Track Shoes	440	960
2600 mm (8'6") Blade for use with 600 mm (24") Track Shoes	490	1,080
2700 mm (8'10") Blade for use with 700 mm (30") Track Shoes	500	1,110
Counterweights:		
2.53 mt (5,580 lb) Counterweight	2530	5,580
3.83 mt (8,440 lb) Counterweight	3830	8,440
Swing Frame	1420	3,140
Undercarriage:		
Base Frame with Standard Track Rollers and One Carrier Rollers	2560	5,640
Base Frame with Standard Track Rollers and One Carrier Rollers (blade compatible)	2850	6,280
Booms (including lines, pins, stick cylinder):		
Reach Boom 4.65 m (15'3")	1030	2,270
Power Offset Boom 4.37 m (14'4")	1920	4,232
Sticks (including lines, pins, bucket cylinder, bucket linkage):		
Reach Stick R2.5 (8'2")	590	1,300
Reach Stick R3.0 (9'10")	650	1,440
Reach Stick R2.2 (7'3") for use with Power Offset Boom	790	1,741
Buckets (without linkage, with tips and side cutters):		
0.45 m³ (0.59 yd³) GDX Bucket	390	870
0.45 m³ (0.59 yd³) HDX Bucket	460	1,000
0.52 m³ (0.68 yd³) GDX Bucket	430	940
0.52 m³ (0.68 yd³) HDX Bucket	480	1,060
0.57 m³ (0.74 yd³) GDX Bucket	440	960
0.63 m³ (0.82 yd³) GDX Bucket	460	1,010
0.52 m³ (0.68 yd³) HDX Skeleton Bucket	450	980
Tamping	440	1,000
Tamping Rib Type	450	1,000
Two Bucket Pins	20	50
Quick Coupler:		

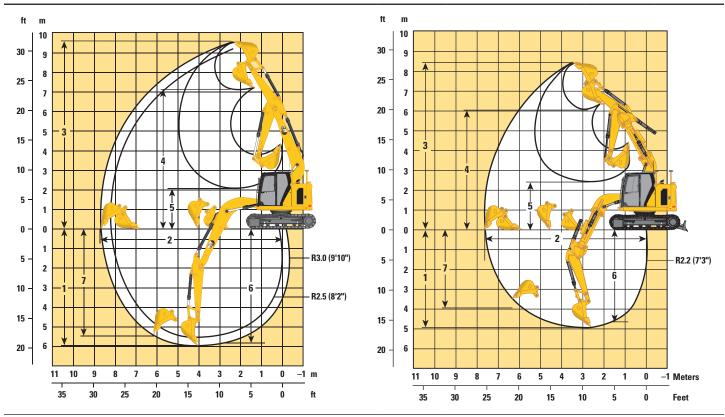
### **Dimensions**



Boom Options		Reach 4.65 m		Power Offset Boom 4.27 m (14'4")		
Stick Options		Reach		Reach Stick		
	R2.5 (	R2.5 (8'2")		R3.0 (9'10")		7'3")
1 Machine Height:*						
Top of Cab Height	2810 mm	9'3"	2810 mm	9'3"	2810 mm	9'3"
Top of FOGS Height	2960 mm	9'9"	2960 mm	9'9"	2960 mm	9'9"
Handrail Height	2860 mm	9'5"	2860 mm	9'5"	2860 mm	9'5"
With Boom/Stick/Bucket Installed (with stick cylinder lines)	2890 mm	9'6"	3180 mm	10'5"	2890 mm	9'6"
With Boom/Stick Installed (with stick cylinder lines)	2890 mm	9'6"	3180 mm	10'5"	2890 mm	9'6"
With Boom Installed (with stick cylinder lines)	2410 mm	7'11"	2410 mm	7'11"	_	_
2 Machine Length (without blade):						
With Boom/Stick/Bucket Installed (with stick cylinder lines)	7310 mm	24'0"	7400 mm	24'3"	_	_
With Boom/Stick Installed (with stick cylinder lines)	7310 mm	24'0"	7400 mm	24'3"	_	_
With Boom Installed (with stick cylinder lines)	6510 mm	21'4"	6510 mm	21'4"	_	_
Machine Length (with blade, blade rear):						
With Boom/Stick/Bucket Installed (with stick cylinder lines)	7870 mm	25'10"	7960 mm	26'1"	7310 mm	24'0"
With Boom/Stick Installed (with stick cylinder lines)	7870 mm	25'10"	7960 mm	26'1"	7310 mm	24'0"
With Boom Installed (with stick cylinder lines)	7070 mm	23'2"	7070 mm	23'2"	_	_
3 Upperframe Width	2480 mm	8'2"	2480 mm	8'2"	2480 mm	8'2"
4 Tail Swing Radius:						
2.53 mt (5,580 lb) Counterweight	1490 mm	4'11"	1490 mm	4'11"	1490 mm	4'11"
3.83 mt (8,440 lb) Counterweight	1570 mm	5'2"	1570 mm	5'2"		
<b>5</b> Counterweight Clearance	880 mm	2'11"	880 mm	2'11"	880 mm	2'11"
<b>6</b> Ground Clearance	440 mm	1'5"	440 mm	1'5"	440 mm	1'5"
7 Track Length – Length to Center of Rollers	2780 mm	9'1"	2780 mm	9'1"	2780 mm	9'1"
8 Track Length	3490 mm	11'5"	3490 mm	11'5"	3490 mm	11'5"
9 Track Gauge	1990 mm	6'6"	1990 mm	6'6"	1990 mm	6'6"
10 Track Width/Undercarriage:						
500 mm (20") Shoes	2490 mm	8'2"	2490 mm	8'2"	2490 mm	8'2"
600 mm (24") Shoes	2590 mm	8'6"	2590 mm	8'6"	2590 mm	8'6"
700 mm (28") Shoes (with steps)	2690 mm	8'10"	2690 mm	8'10"	2690 mm	8'10"
Bucket Type	GD	X	GE	ΟX	GD	X
Bucket Capacity	0.52 m <sup>3</sup>	0.68 yd <sup>3</sup>	0.52 m <sup>3</sup>	0.68 yd <sup>3</sup>	0.45 m <sup>3</sup>	0.59 yd
Bucket Tip Radius	1230 mm	4'0"	1230 mm	4'0"	1230 mm	4'1"

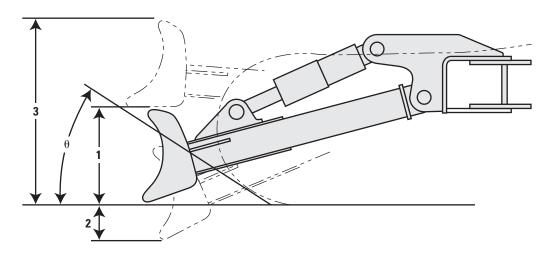
<sup>\*</sup>For models with rubber track shoes add 40 mm (1.6") to machine height dimensions.

## **Working Ranges and Forces**



Boom Options		Reach 4.65 m	Power Offset Boom 4.27 m (14'4")			
Stick Options		Reach		Reach Stick		
	R2.5	R2.5 (8'2") R3.0 (9'10")				(7'3")
1 Maximum Digging Depth	5480 mm	18'0"	5980 mm	19'7"	4920 mm	16'2"
2 Maximum Reach at Ground Line	8220 mm	27'0"	8680 mm	28'6"	7630 mm	25'0"
3 Maximum Cutting Height	9330 mm	30'7"	9690 mm	31'9"	8460 mm	27'9"
4 Maximum Loading Height	6860 mm	22'6"	7230 mm	23'9"	6030 mm	19'9"
5 Minimum Loading Height	2530 mm	8'4"	2090 mm	6'10"	2480 mm	8'2"
6 Maximum Depth Cut for 2440 mm (8'0") Level Bottom	5270 mm	17'3"	5800 mm	19'0"	4630 mm	15'2"
7 Maximum Vertical Wall Digging Depth	4980 mm	16'4"	5470 mm	17'11"	3930 mm	12'11"
Minimum Working Equipment Radius	1990 mm	6'6"	2240 mm	7'4"	1800 mm	5'11"
Bucket Digging Force (ISO)	98.43 kN	22,130 lbf	98.65 kN	22,180 lbf	87.70 kN	19,720 lbf
Stick Digging Force (ISO)	66.58 kN	14,970 lbf	59.17 kN	13,300 lbf	59.50 kN	13,380 lbf
Bucket Type	GDX		G:	DX	G]	DX
Bucket Capacity	0.52 m <sup>3</sup>	0.68 yd <sup>3</sup>	0.52 m <sup>3</sup>	0.68 yd <sup>3</sup>	0.45 m <sup>3</sup>	0.59 yd <sup>3</sup>
Bucket Tip Radius	1230 mm	4'0"	1230 mm	4'0"	1230 mm	4'1"

## **Blade Working Ranges**



Blade Options		2500 mm (8'2")		nm )	2700 n (8'10			
1 Blade Height	616 mm	2'0"	616 mm	2'0"	616 mm	2'0"		
2 Maximum Lowering Depth from Ground	550 mm	1'10"	550 mm	1'10"	550 mm	1'10"		
3 Maximum Raising Height above Ground	1018 mm	3'4"	1018 mm	3'4"	1018 mm	3'4"		
<b>0</b> Approach Angle	23°	23°		23° 23°			23°	

### **Bucket Specifications and Compatibility**

									Standard Undercarriage				
	Width			Capacity Weight			2.53 mt (5,580 lb) Counterweight		3.83 mt (8,440 lb) Counterweight				
			dth			Weight		Fill Re		Power Offset Reach Boom*		Reach Boom	
	Linkage	mm	in	m <sup>3</sup>	yd <sup>3</sup>	kg	lb	%	R2.5 (8'2")	R3.0 (9'10")	R2.2 (7'3")	R2.5 (8'2")	R3.0 (9'10")
Pin-On (No Quick Coupler)						_							
General Duty Excavation	312	800	32	0.45	0.59	383	845	100	•	•	•	•	•
	312	900	35	0.52	0.68	409	903	100	•	•	•	•	•
	312	950	37	0.57	0.75	427	942	100	•	$\Theta$	•	•	•
	312	1000	39	0.63	0.82	448	989	100	θ	0	•	•	•
Heavy Duty Excavation	312	800	32	0.45	0.59	439	967	100	•	•	•	•	•
	312	900	35	0.52	0.68	467	1,029	100	•	θ	•	•	•
Heavy Duty Excavation (Skeleton)	312	900	35.4	0.52	0.68	446	983	100	•	$\Theta$	•	•	•
Tamping	312	1800	71	0.29	0.38	436	962	100	•	•	•	•	•
	312	1800	71	0.52	0.68	453	998	100	•	$\Theta$	•	•	•
			Max	الممال مستنسبة	ish min a	n (payload	. h.valeat\	kg	1480	1300	1630	1920	1710
			IVId	alliulli loau	with pin-o	ii (payioau	+ bucket)	lb	3,256	2,861	3,587	4,237	3,767
With Cat Pin Grabber Coupler													
General Duty Excavation	312	800	32	0.45	0.59	383	845	100	•	$\Theta$	•	•	•
	312	900	35	0.52	0.68	409	903	100	$\Theta$	0	•	•	•
	312	950	37	0.57	0.75	427	942	100	$\Theta$	0	$\Theta$	•	•
	312	1000	39	0.63	0.82	448	989	100	0	$\Diamond$	$\Theta$	•	$\Theta$
Heavy Duty Excavation	312	800	32	0.45	0.59	439	967	100	•	$\Theta$	•	•	•
	312	900	35	0.52	0.68	467	1,029	100	$\Theta$	0	•	•	•
Heavy Duty Excavation (Skeleton)	312	900	35.4	0.52	0.68	446	983	100	$\Theta$	0	•	•	•
Tamping	312	1800	71	0.29	0.38	436	962	100	•	•	•	•	•
	312	1800	71	0.52	0.68	453	998	100	$\Theta$	0	•	•	•
Maximum load with coupler (payload + bucket)				, buokat)	kg	1277	1098	1630	1722	1509			
	iviaxiiiiuiii load witii coupier (payload + bucket				+ bucket)	lb	2,816	2,420	3,587	3,796	3,327		

The above loads are in compliance with hydraulic excavator standard EN474-5:2006 + A3:2013, they do not exceed 87% of hydraulic lifting capacity or 75% of tipping capacity with front linkage fully extended at ground line with bucket curled. Capacity based on ISO 7451:2007.

\*With blade

#### **Maximum Material Density:**

- 2100 kg/m³ (3,500 lb/yd³)
- 1800 kg/m³ (3,000 lb/yd³)
- → 1500 kg/m³ (2,500 lb/yd³)
- O 1200 kg/m³ (2,000 lb/yd³)
- 900 kg/m³ (1,500 lb/yd³)

Caterpillar recommends using appropriate work tools to maximize the value customers receive from our products. Use of work tools, including buckets, which are outside of Caterpillar's recommendations or specifications for weight, dimensions, flows, pressures, etc. may result in less-than-optimal performance, including but not limited to reductions in production, stability, reliability, and component durability. Improper use of a work tool resulting in sweeping, prying, twisting and/or catching of heavy loads will reduce the life of the boom and stick.

<b>Attachments Offering Guide</b>	)				
Not all Attachments are available	in all regions. Consult your Cat dealer for	configurations	available in you	ır region.	
✓ Match	✓* Working range front only	No Match			
PIN-ON ATTACHMENTS					
Counterweight		2.53 mt	(5,580 lb)	3.83 mt	(8,440 lb)
Boom Type			Rea	ach	
Stick Length		R2.5 (8'2")	R3.0 (9'10")	R2.5 (8'2")	R3.0 (9'10")
Hydraulic Hammers	H110 GC Side Mount	✓	✓	✓	✓
	H110 S	✓	✓	✓	✓
	H115 S	✓	✓	✓	✓
<b>CAT PIN GRABBER COUPLER ATTACH</b>	IMENTS				
Hydraulic Hammers	H110 GC Side Mount	✓	✓	✓	✓
	H110 S	✓	<b>√</b> *	✓	<b>√</b> *
	H115 S	<b>√</b> *		<b>√</b> *	
*Working range front only					

<sup>\*</sup>Working range front only

## **315 Standard and Optional Equipment**

**ELECTRICAL SYSTEM** 

Maintenance free battery

Centralized electrical disconnect switch

## **Standard and Optional Equipment**

Standard and optional equipment may vary. Consult your Cat dealer for details.

### BOOMS, STICKS AND LINKAGES  4.65 m (15'3") Reach boom  4.27 m (14'4") Power Offset boom  3.0 m (9'10") Reach stick  2.5 m (8'2") Reach stick  2.2 m (7'3") Reach stick  ### Bucket linkage, without lifting eye, Cat Grade  Bucket linkage, with lifting hook for shovel crane, Cat Grade  ### CAT TECHNOLOGY  Cat Product Link™  Remote Flash  **Remote Troubleshoot  **Cat Grade Connectivity*:  - Compatibility with radios and base stations from Trimble, Topcon, and Leica  - Capability to install 3D grade systems from Trimble, Topcon, and Leica  Cat Grade with 2D and offset memory*  **Cat Grade with Advanced 2D*  Cat Grade with 3D single GNSS*  Cat Grade with 3D dual GNSS*  **Cat Grade with 3D dual GNSS*  Cat Assist*:  - Boom Assist  - Bucket Assist  - Swing Assist  - Garde Assist  Cat Payload*:  - Static weigh  - Semiautomatic calibration  - Payload/cycle information  - USB reporting capability  2D E-Fence:  - E-ceiling  - E-floor  - E-swing  - E-gab avoidance  Auto hammer stop*  Laser catcher*  **  **  **  **  **  **  **  **  **		Standard	Optional
4.27 m (14'4") Power Offset boom  3.0 m (9'10") Reach stick  2.5 m (8'2") Reach stick  2.2 m (7'3") Reach stick  3.0 m (9'10") Reach stick  4.2 m (7'3") Reach stick  4.3 must be sucket linkage, without lifting eye, cat Grade  Bucket linkage, with lifting hook for shovel crane, Cat Grade  CAT TECHNOLOGY  Cat Product Link™  7. Remote Flash  8. Remote Troubleshoot  Cat Grade Connectivity*:  8. Compatibility with radios and base stations from Trimble, Topcon, and Leica  9. Capability to install 3D grade systems from Trimble, Topcon, and Leica  Cat Grade with 2D and offset memory*  Cat Grade with 3D single GNSS*  Cat Grade with 3D dual GNSS*  Cat Grade with 3D dual GNSS*  Cat Assist*:  9. Boom Assist  - Bucket Assist  - Static weigh  - Semiautomatic calibration  - Payload/cycle information  - USB reporting capability  2D E-Fence:  - E-ceiling  - E-floor  - E-swing  - E-mall  - E-cab avoidance  Auto hammer stop*  V	BOOMS, STICKS AND LINKAGES		
3.0 m (9'10") Reach stick  2.5 m (8'2") Reach stick  2.2 m (7'3") Reach stick  3.0 m (9'10") Reach stick  4.2.2 m (7'3") Reach stick  4.2.3 m (8'2") Reach stick  4.2.4 m (7'3") Reach stick  4.2.5 m (8'2") Reach stick  4.2.5 m (8'2") Reach stick  4.2.6 m (8'2") Reach stick  4.2.7 m (8'2") Reach stick  4.2.7 m (8'2") Reach stick  4.2.8 m (8'2") Reach stick  4.3 m (8'2") Reach sti	4.65 m (15'3") Reach boom	✓	
2.5 m (8'2") Reach stick  2.2 m (7'3") Reach stick  Bucket linkage, without lifting eye, Cat Grade  Bucket linkage, with lifting hook for shovel crane, Cat Grade  CAT TECHNOLOGY Cat Product Link™  Remote Flash  Remote Troubleshoot  Cat Grade Connectivity*:  - Compatibility with radios and base stations from Trimble, Topcon, and Leica  - Capability to install 3D grade systems from Trimble, Topcon, and Leica  Cat Grade with 2D and offset memory*  Cat Grade with 3D single GNSS*  Cat Grade with 3D dual GNSS*  Cat Assist*:  - Boom Assist - Bucket Assist - Swing Assist - Grade Assist  Cat Payload*:  - Static weigh - Semiautomatic calibration - Payload/cycle information - USB reporting capability  2D E-Fence: - E-ceiling - E-floor - E-swing - E-wall - E-cab avoidance  Auto hammer stop*  ✓  Laser catcher*  ✓  ✓  ✓  ✓  ✓  ✓  ✓  ✓  ✓  ✓  ✓  ✓  ✓	4.27 m (14'4") Power Offset boom		✓
2.5 m (8'2") Reach stick  2.2 m (7'3") Reach stick  Bucket linkage, without lifting eye, Cat Grade  Bucket linkage, with lifting hook for shovel crane, Cat Grade  CAT TECHNOLOGY Cat Product Link™  Remote Flash  Remote Troubleshoot  Cat Grade Connectivity*:  - Compatibility with radios and base stations from Trimble, Topcon, and Leica  - Capability to install 3D grade systems from Trimble, Topcon, and Leica  Cat Grade with 2D and offset memory*  Cat Grade with 3D single GNSS*  Cat Grade with 3D dual GNSS*  Cat Assist*:  - Boom Assist - Bucket Assist - Swing Assist - Grade Assist  Cat Payload*:  - Static weigh - Semiautomatic calibration - Payload/cycle information - USB reporting capability  2D E-Fence: - E-ceiling - E-floor - E-swing - E-wall - E-cab avoidance  Auto hammer stop*  ✓  Laser catcher*  ✓  ✓  ✓  ✓  ✓  ✓  ✓  ✓  ✓  ✓  ✓  ✓  ✓	3.0 m (9'10") Reach stick		✓
2.2 m (7'3") Reach stick  Bucket linkage, without lifting eye, Cat Grade  Bucket linkage, with lifting hook for shovel crane, Cat Grade  CAT TECHNOLOGY Cat Product Link™  Remote Flash  Remote Troubleshoot  Cat Grade Connectivity*:  - Compatibility with radios and base stations from Trimble, Topcon, and Leica  - Capability to install 3D grade systems from Trimble, Topcon, and Leica  Cat Grade with 2D and offset memory*  Cat Grade with 3D single GNSS*  Cat Grade with 3D dual GNSS*  Cat Grade with 3D dual GNSS*  Cat Assist*:  - Boom Assist  - Bucket Assist  Swing Assist  - Grade Assist  Cat Payload/*:  - Static weigh  Semiautomatic calibration  - Payload/cycle information  - USB reporting capability  2D E-Fence:  - E-ceiling  E-floor  E-swing  E-swing  E-wall  E-cab avoidance  Auto hammer stop*  ✓  ✓  ✓  ✓  ✓  ✓  ✓  ✓  ✓  ✓  ✓  ✓  ✓		<b>√</b>	
Bucket linkage, without lifting eye, Cat Grade  Bucket linkage, with lifting hook for shovel crane, Cat Grade  CAT TECHNOLOGY  Cat Product Link <sup>TM</sup> Remote Flash  Remote Troubleshoot  Cat Grade Connectivity*:  - Compatibility with radios and base stations from Trimble, Topcon, and Leica  - Capability to install 3D grade systems from Trimble, Topcon, and Leica  Cat Grade with 2D and offset memory*  Cat Grade with 3D single GNSS*  Cat Grade with 3D dual GNSS*  Cat Grade with 3D dual GNSS*  Cat Assist*:  - Boom Assist  - Bucket Assist  - Swing Assist  - Grade Assist  Cat Payload*:  - Static weigh  - Semiautomatic calibration  - Payload/cycle information  - USB reporting capability  2D E-Fence:  - E-ceiling  - E-floor  - E-swing  - E-wall  - B-cab avoidance  Auto hammer stop*  Laser catcher*			<b>√</b>
Cat Grade  Bucket linkage, with lifting hook for shovel crane, Cat Grade  CAT TECHNOLOGY  Cat Product Link™  Remote Flash  Remote Troubleshoot  Cat Grade Connectivity*:  - Compatibility with radios and base stations from Trimble, Topcon, and Leica  - Capability to install 3D grade systems from Trimble, Topcon, and Leica  Cat Grade with 2D and offset memory*  Cat Grade with 3D single GNSS*  Cat Grade with 3D single GNSS*  ✓  Cat Grade with 3D dual GNSS*  ✓  Cat Assist*:  - Boom Assist  - Bucket Assist  - Static weigh  - Semiautomatic calibration  - Payload/cycle information  - USB reporting capability  2D E-Fence:  - E-ceiling  - E-floor  - E-swing  - E-wall  - E-cab avoidance  Auto hammer stop*  ✓  ✓  ✓  ✓  ✓  ✓  ✓  ✓  ✓  ✓  ✓  ✓  ✓			<u> </u>
shovel crane, Cat Grade  CAT TECHNOLOGY  Cat Product Link <sup>TM</sup> Remote Flash  Remote Troubleshoot  Cat Grade Connectivity*:  - Compatibility with radios and base stations from Trimble, Topcon, and Leica  - Capability to install 3D grade systems from Trimble, Topcon, and Leica  Cat Grade with 2D and offset memory*  Cat Grade with Advanced 2D*  Cat Grade with 3D single GNSS*  Cat Grade with 3D dual GNSS*  Cat Assist*:  - Boom Assist  - Bucket Assist  - Swing Assist  - Grade Assist  Cat Payload*:  - Static weigh  - Semiautomatic calibration  - Payload/cycle information  - USB reporting capability  2D E-Fence:  - E-ceiling  - E-floor  - E-swing  - E-wall  - E-cab avoidance  Auto hammer stop*  Laser catcher*		•	
shovel crane, Cat Grade  CAT TECHNOLOGY  Cat Product Link <sup>TM</sup> Remote Flash  Remote Troubleshoot  Cat Grade Connectivity*:  - Compatibility with radios and base stations from Trimble, Topcon, and Leica  - Capability to install 3D grade systems from Trimble, Topcon, and Leica  Cat Grade with 2D and offset memory*  Cat Grade with Advanced 2D*  Cat Grade with 3D single GNSS*  Cat Grade with 3D dual GNSS*  Cat Assist*:  - Boom Assist  - Bucket Assist  - Swing Assist  - Grade Assist  Cat Payload*:  - Static weigh  - Semiautomatic calibration  - Payload/cycle information  - USB reporting capability  2D E-Fence:  - E-ceiling  - E-floor  - E-swing  - E-wall  - E-cab avoidance  Auto hammer stop*  Laser catcher*	Bucket linkage, with lifting hook for		✓
Remote Flash  Remote Troubleshoot  Cat Grade Connectivity*:  Compatibility with radios and base stations from Trimble, Topcon, and Leica  Capability to install 3D grade systems from Trimble, Topcon, and Leica  Cat Grade with 2D and offset memory*  Cat Grade with 3D single GNSS*  Cat Grade with 3D dual GNSS*  Cat Assist*:  Boom Assist  Bucket Assist  Swing Assist  Grade Assist  Cat Payload*:  Static weigh  Semiautomatic calibration  Payload/cycle information  USB reporting capability  2D E-Fence:  E-ceiling  E-floor  E-swing  E-wall  E-cab avoidance  Auto hammer stop*  Laser catcher*			
Remote Flash  Remote Troubleshoot  Cat Grade Connectivity*:  - Compatibility with radios and base stations from Trimble, Topcon, and Leica  - Capability to install 3D grade systems from Trimble, Topcon, and Leica  Cat Grade with 2D and offset memory*  Cat Grade with 3D single GNSS*  Cat Grade with 3D dual GNSS*  Cat Grade with 3D dual GNSS*  Cat Assist*:  - Boom Assist  - Bucket Assist  - Swing Assist  - Grade Assist  Cat Payload*:  - Static weigh  - Semiautomatic calibration  - Payload/cycle information  - USB reporting capability  2D E-Fence:  - E-ceiling  - E-floor  - E-swing  - E-swing  - E-wall  - E-cab avoidance  Auto hammer stop*  Laser catcher*	CAT TECHNOLOGY		
Remote Troubleshoot  Cat Grade Connectivity*:  - Compatibility with radios and base stations from Trimble, Topcon, and Leica  - Capability to install 3D grade systems from Trimble, Topcon, and Leica  Cat Grade with 2D and offset memory*  Cat Grade with 3D single GNSS*  Cat Grade with 3D dual GNSS*  Cat Grade with 3D dual GNSS*  Cat Assist*:  - Boom Assist  - Bucket Assist  - Swing Assist  - Grade Assist  Cat Payload*:  - Static weigh  - Semiautomatic calibration  - Payload/cycle information  - USB reporting capability  2D E-Fence:  - E-ceiling  - E-floor  - E-swing  - E-swing  - E-wall  - E-cab avoidance  Auto hammer stop*  Laser catcher*	Cat Product Link <sup>TM</sup>	✓	
Cat Grade Connectivity*:  Compatibility with radios and base stations from Trimble, Topcon, and Leica  Capability to install 3D grade systems from Trimble, Topcon, and Leica  Cat Grade with 2D and offset memory*  Cat Grade with Advanced 2D*  Cat Grade with 3D single GNSS*  Cat Grade with 3D dual GNSS*  Cat Assist*:  Boom Assist  Bucket Assist  Swing Assist  Grade Assist  Cat Payload*:  Static weigh  Semiautomatic calibration  Payload/cycle information  USB reporting capability  2D E-Fence:  E-ceiling  E-floor  E-swing  E-wall  E-cab avoidance  Auto hammer stop*  Laser catcher*	Remote Flash	✓	
- Compatibility with radios and base stations from Trimble, Topcon, and Leica - Capability to install 3D grade systems from Trimble, Topcon, and Leica Cat Grade with 2D and offset memory*  Cat Grade with Advanced 2D*  Cat Grade with 3D single GNSS*  Cat Grade with 3D dual GNSS*  Cat Grade with 3D dual GNSS*  Cat Assist*:  - Boom Assist - Bucket Assist - Swing Assist - Grade Assist  Cat Payload*:  - Static weigh - Semiautomatic calibration - Payload/cycle information - USB reporting capability  2D E-Fence:  - E-ceiling - E-floor - E-swing - E-wall - E-cab avoidance  Auto hammer stop*  Laser catcher*  ✓	Remote Troubleshoot	✓	
- Compatibility with radios and base stations from Trimble, Topcon, and Leica - Capability to install 3D grade systems from Trimble, Topcon, and Leica Cat Grade with 2D and offset memory*  Cat Grade with Advanced 2D*  Cat Grade with 3D single GNSS*  Cat Grade with 3D dual GNSS*  Cat Grade with 3D dual GNSS*  Cat Assist*:  - Boom Assist - Bucket Assist - Swing Assist - Grade Assist  Cat Payload*:  - Static weigh - Semiautomatic calibration - Payload/cycle information - USB reporting capability  2D E-Fence:  - E-ceiling - E-floor - E-swing - E-wall - E-cab avoidance  Auto hammer stop*  Laser catcher*  ✓	Cat Grade Connectivity*:		<b>√</b>
stations from Trimble, Topcon, and Leica  - Capability to install 3D grade systems from Trimble, Topcon, and Leica  Cat Grade with 2D and offset memory*  Cat Grade with Advanced 2D*  Cat Grade with 3D single GNSS*  Cat Grade with 3D dual GNSS*  Cat Assist*:  - Boom Assist  - Bucket Assist  - Swing Assist  - Grade Assist  Cat Payload*:  - Static weigh  - Semiautomatic calibration  - Payload/cycle information  - USB reporting capability  2D E-Fence:  - E-ceiling  - E-floor  - E-swing  - E-swing  - E-wall  - E-cab avoidance  Auto hammer stop*  Laser catcher*	·	<b>✓</b>	
and Leica  Capability to install 3D grade systems from Trimble, Topcon, and Leica  Cat Grade with 2D and offset memory*  Cat Grade with Advanced 2D*  Cat Grade with 3D single GNSS*  Cat Grade with 3D dual GNSS*  Cat Assist*:  Boom Assist  Bucket Assist  Swing Assist  Grade Assist  Cat Payload*:  Static weigh  Semiautomatic calibration  Payload/cycle information  USB reporting capability  2D E-Fence:  E-ceiling  E-floor  E-swing  E-mall  E-cab avoidance  Auto hammer stop*  Laser catcher*			
from Trimble, Topcon, and Leica  Cat Grade with 2D and offset memory*  Cat Grade with Advanced 2D*  Cat Grade with 3D single GNSS*  Cat Grade with 3D dual GNSS*  Cat Assist*:  Boom Assist  Bucket Assist  Swing Assist  Grade Assist  Cat Payload*:  Static weigh  Semiautomatic calibration  Payload/cycle information  USB reporting capability  2D E-Fence:  E-ceiling  E-floor  E-swing  E-mall  E-cab avoidance  Auto hammer stop*			
Cat Grade with 2D and offset memory*  Cat Grade with Advanced 2D*  Cat Grade with 3D single GNSS*  Cat Grade with 3D dual GNSS*  Cat Assist*:  Boom Assist  Bucket Assist  Swing Assist  Grade Assist  Cat Payload*:  Static weigh  Semiautomatic calibration  Payload/cycle information  USB reporting capability  2D E-Fence:  E-ceiling  E-floor  E-swing  E-wall  E-cab avoidance  Auto hammer stop*	- Capability to install 3D grade systems	✓	
Cat Grade with Advanced 2D*  Cat Grade with 3D single GNSS*  Cat Grade with 3D dual GNSS*  Cat Assist*:  Boom Assist  Bucket Assist  Swing Assist  Grade Assist  Cat Payload*:  Semiautomatic calibration  Payload/cycle information  USB reporting capability  2D E-Fence:  E-ceiling  E-floor  E-swing  E-mail  E-cab avoidance  Auto hammer stop*	from Trimble, Topcon, and Leica		
Cat Grade with 3D single GNSS*  Cat Grade with 3D dual GNSS*  Cat Assist*:  Boom Assist  Bucket Assist  Grade Assist  Cat Payload*:  Semiautomatic calibration  Payload/cycle information  USB reporting capability  2D E-Fence:  E-ceiling  E-floor  E-swing  E-mail  E-cab avoidance  Auto hammer stop*	Cat Grade with 2D and offset memory*	✓	
Cat Grade with 3D dual GNSS*  Cat Assist*:  Boom Assist  Bucket Assist  Swing Assist  Grade Assist  Cat Payload*:  Static weigh  Semiautomatic calibration  Payload/cycle information  USB reporting capability  2D E-Fence:  E-ceiling  E-floor  E-swing  E-mall  E-cab avoidance  Auto hammer stop*	Cat Grade with Advanced 2D*		✓
Cat Assist*:  - Boom Assist  - Bucket Assist  - Swing Assist  - Grade Assist  Cat Payload*:  - Static weigh  - Semiautomatic calibration  - Payload/cycle information  - USB reporting capability  2D E-Fence:  - E-ceiling  - E-floor  - E-swing  - E-swing  - E-wall  - E-cab avoidance  Auto hammer stop*  Laser catcher*	Cat Grade with 3D single GNSS*		✓
- Boom Assist - Bucket Assist - Swing Assist - Grade Assist  Cat Payload*: - Static weigh - Semiautomatic calibration - Payload/cycle information - USB reporting capability  2D E-Fence: - E-ceiling - E-floor - E-swing - E-swing - E-wall - E-cab avoidance  Auto hammer stop*  Laser catcher*  ✓	Cat Grade with 3D dual GNSS*		✓
- Bucket Assist - Swing Assist - Grade Assist  Cat Payload*: - Static weigh - Semiautomatic calibration - Payload/cycle information - USB reporting capability  2D E-Fence: - E-ceiling - E-floor - E-swing - E-wall - E-cab avoidance  Auto hammer stop*  Laser catcher*  ✓	Cat Assist*:	✓	
- Swing Assist - Grade Assist  Cat Payload*: - Static weigh - Semiautomatic calibration - Payload/cycle information - USB reporting capability  2D E-Fence: - E-ceiling - E-floor - E-swing - E-swing - E-wall - E-cab avoidance  Auto hammer stop*  Laser catcher*  ✓			
- Grade Assist  Cat Payload*: - Static weigh - Semiautomatic calibration - Payload/cycle information - USB reporting capability  2D E-Fence: - E-ceiling - E-floor - E-swing - E-wall - E-cab avoidance  Auto hammer stop*  ✓  Laser catcher*  ✓  ✓  ✓  ✓  ✓  ✓  ✓  ✓  ✓  ✓  ✓  ✓  ✓			
Cat Payload*:  - Static weigh  - Semiautomatic calibration  - Payload/cycle information  - USB reporting capability  2D E-Fence:  - E-ceiling  - E-floor  - E-swing  - E-wall  - E-cab avoidance  Auto hammer stop*  Laser catcher*			
- Static weigh - Semiautomatic calibration - Payload/cycle information - USB reporting capability  2D E-Fence: - E-ceiling - E-floor - E-swing - E-wall - E-cab avoidance  Auto hammer stop*  Laser catcher*  ✓			
- Semiautomatic calibration - Payload/cycle information - USB reporting capability  2D E-Fence: - E-ceiling - E-floor - E-swing - E-wall - E-cab avoidance  Auto hammer stop*  Laser catcher*  ✓	•	V	
USB reporting capability  2D E-Fence:  - E-ceiling  - E-floor  - E-swing  - E-wall  - E-cab avoidance  Auto hammer stop*  Laser catcher*  ✓			
2D E-Fence:  - E-ceiling  - E-floor  - E-swing  - E-wall  - E-cab avoidance  Auto hammer stop*  Laser catcher*  ✓	<ul> <li>Payload/cycle information</li> </ul>		
- E-ceiling - E-floor - E-swing - E-wall - E-cab avoidance  Auto hammer stop*  ✓  Laser catcher*  ✓	<ul> <li>USB reporting capability</li> </ul>		
- E-floor - E-swing - E-wall - E-cab avoidance  Auto hammer stop*  ✓  Laser catcher*  ✓		$\checkmark$	
- E-swing - E-wall - E-cab avoidance  Auto hammer stop*  Laser catcher*  ✓	_		
- E-wall - E-cab avoidance  Auto hammer stop*  ✓  Laser catcher*  ✓			
- E-cab avoidance  Auto hammer stop*  ✓  Laser catcher*  ✓	_		
Auto hammer stop* ✓  Laser catcher* ✓			
Laser catcher* ✓		✓	
****			<b>√</b>
VVOLK TOOLTECOMITION	Work tool recognition	<b>✓</b>	
Work tool recognition ✓	· · · · · · · · · · · · · · · · · · ·		

LED chassis light, left-hand/right-hand boom lights, cab lights	✓	
Programmable time-delay LED working lights	✓	
360° lighting		<b>✓</b>
ENGINE		
Cat® C3.6 single turbo diesel engine	✓	
Three selectable modes: Power, Smart, Ec	co 🗸	
One-touch low idle with automatic engine speed control	✓	
Automatic engine shutdown	✓	
52° C (125° F) high-ambient cooling capacity without derate	✓	
−25° C (−13° F) cold start capability	✓	
Variable speed fan (viscous clutch type)	✓	
Single fuel filtration system	✓	
Sealed double element air filter with integrated pre-cleaner	✓	
YDRAULIC SYSTEM		
Boom and stick regeneration circuits	✓	
Automatic hydraulic oil warm up	✓	
Automatic two-speed travel	✓	
Electric main control valve	✓	
Boom and stick drift reduction valve	✓	
Swing drive	✓	
Electric boom snubber	✓	
Auxiliary line support	✓	
Boom and stick lowering check valves		<b>✓</b>
Medium-pressure line		<b>✓</b>
High-pressure line		<b>✓</b>
Quick coupler line		<b>✓</b>
	(continued on next	page,

Optional

Standard

✓

<sup>\*</sup>Not available for machines equipped with a Power Offset boom.

<sup>\*\*</sup>Requires PL161 attachment locator on work tool and Bluetooth® receiver on machine.

# **315 Standard and Optional Equipment**

## Standard and Optional Equipment (continued)

Standard and optional equipment may vary. Consult your Cat dealer for details.

	Standard	Optional
SAFETY AND SECURITY		
Cat Detect – People Detection		$\checkmark$
Cat Command remote control		✓
Rear and right-side-view cameras		✓
360° visibility*		✓
Right-hand handrail and hand hold (ISO 2867:2011 compliant)	✓	
Ground level engine shutoff switch	✓	
Swing alarm		✓
Service platform with anti-skid plate and countersunk bolts	✓	
Signaling/warning horn	✓	
Inspection lighting		✓
SERVICE AND MAINTENANCE		
Grouped engine oil and fuel filters	✓	
Ground level engine oil dipstick	✓	
Scheduled Oil Sampling (S·O·S <sup>SM</sup> ) ports	✓	
Integrated vehicle health management system		✓

<sup>\*</sup>Only for use with 254 mm (10") monitor

	Standard	Optional
UNDERCARRIAGE AND STRUCTURES		
Grease lubricated track link	✓	
Center track guiding guards	✓	
Bottom guards	✓	
Travel motor guards	✓	
Swivel guard		✓
500 mm (20") triple grouser track shoes		✓
500 mm (20") rubber track shoes		✓
600 mm (24") triple grouser track shoes		✓
700 mm (28") triple grouser track shoes		✓
2500 mm (8'2") blade		✓
2600 mm (8'6") blade		✓
2700 mm (8'10") blade		✓
2.53 mt (5,580 lb) counterweight		✓
3.83 mt (8,440 lb) counterweight		✓
ISO 15818:2017 tie-down points on base frame	✓	

#### **Dealer Installed Kits and Attachments**

Attachments may vary. Consult your Cat dealer for details.

#### CAB

- Left-hand and right-hand electrical pedal (two-way) for tool control
- Dual exit rear window kit
- Rain protector plus cab light cover
- Polycarbonate roof hatch (for comfort cab only)
- Front windshield laminated glass (P5A glass, EU demolition regulation)
- Key fob (for use with Bluetooth receiver)

#### **GUARDS**

- FOGS (not compatible with cab light cover, rain protector)
- Mesh guard full front (not compatible with cab light cover, rain protector)
- Mesh guard lower half front
- Full protecting vandalism guard

#### **SAFETY AND SECURITY**

• 76 mm (3") retractable seat belt

# 315 Cab Options

## **Cab Options**

	Comfort	Deluxe
ROPS	•	•
High-resolution 203 mm (8") LCD touchscreen monitor*	•	Х
High-resolution 254 mm (10") LCD touchscreen monitor**	0	•
Auto bi-level air conditioner	•	•
Jog dial and shortcut keys for monitor control	•	•
Keyless push-to-start engine control	•	•
Height-adjustable console	X	•
Height-adjustable console, three steps with tool	•	Х
Tilt-up left-side console	Х	•
Fixed left-side console	•	Х
Mechanical-suspension seat	•	Х
Heated air-suspension seat	X	•
51 mm (2") seat belt	•	•
Monitor integrated Bluetooth radio with USB/Aux ports	•	•
12V DC outlets	•	•
Document storage	•	•
Overhead storage and rear storage with nets	X	•
Beverage holder	•	•
Cup holder	•	•
Openable two-piece front window	•	•
Rear window emergency exit	•	•
Radial wiper with washer	•	•
Openable polycarbonate skylight hatch	Х	•
Openable steel hatch	•	Х
LED dome light	•	•
Roof sunscreen	Х	•
Roller front sunscreen	•	•
Roller rear sunscreen	0	0
Washable floor mat	•	•
Beacon ready	•	•
Cat Stick Steer	0	0
Auxiliary relay	Х	0

Standard

Optional

X Not Available

<sup>\*</sup>Not compatible with 360° visibility

<sup>\*\*</sup> For use with 360° visibility

## 315 Environmental Declaration

The following information applies to the machine at the time of final manufacture as configured for sale in the regions covered in this document. The content of this declaration is valid as of the date issued; however, content related to machine features and specifications are subject to change without notice. For additional information, please see the machine's Operation and Maintenance Manual.

For more information on sustainability in action and our progress, please visit <a href="https://www.caterpillar.com/en/company/sustainability">https://www.caterpillar.com/en/company/sustainability</a>.

#### **Engine**

- The Cat® C3.6 engine meets U.S. EPA Tier 4 Final, EU Stage V, and Japan 2014 emission standards.
- Cat diesel engines are required to use ULSD (ultra-low sulfur diesel fuel with 15 ppm of sulfur or less) or ULSD blended with the following lower-carbon intensity fuels up to:
  - ✓ 20% biodiesel FAME (fatty acid methyl ester)\*
  - √ 100% renewable diesel, HVO (hydrogenated vegetable oil) and GTL (gas-to-liquid) fuels

Refer to guidelines for successful application. Please consult your Cat dealer or "Caterpillar Machine Fluids Recommendations" (SEBU6250) for details.

\*Engines with no aftertreatment devices can use higher blends, up to 100% biodiesel.

#### **Air Conditioning System**

• The air conditioning system on this machine contains the fluorinated greenhouse gas refrigerant R134a (Global Warming Potential = 1430). The system contains 0.8 kg (1.8 lb) of refrigerant which has a CO<sub>2</sub> equivalent of 1.144 metric tonnes (1.261 tons).

#### **Paint**

- Based on best available knowledge, the maximum allowable concentration, measured in parts per million (PPM), of the following heavy metals in paint are:
- Barium < 0.01%
- Cadmium < 0.01%
- Chromium < 0.01%
- Lead < 0.01%

#### **Sound Performance**

ISO 6395:2008 (external) – 101 dB(A)

ISO 6396:2008 (inside cab) – 71 dB(A)

- When properly installed and maintained, the cab offered by Caterpillar, when tested with doors and windows closed according to ANSI/ SAE J1166 OCT98, meets OSHA and MSHA requirements for operator sound exposure limits in effect at time of manufacture.
- Hearing protection may be needed when operating with an open operator station and cab (when not properly maintained or doors/ windows open) for extended periods or in a noisy environment.

#### **Oils and Fluids**

- Caterpillar factory fills with ethylene glycol coolants. Cat Diesel Engine Antifreeze/Coolant (DEAC) and Cat Extended Life Coolant (ELC) can be recycled. Consult your Cat dealer for more information.
- Cat Bio HYDO™ Advanced is an EU Ecolabel approved biodegradable hydraulic oil.
- Additional fluids are likely to be present, please consult the Operations and Maintenance Manual or the Application and Installation guide for complete fluid recommendations and maintenance intervals.

#### **Features and Technology**

- The following features and technology may contribute to fuel savings and/or carbon reduction. Features may vary. Consult your Cat dealer for details.
  - Advanced hydraulic systems balance power and efficiency
- Smart mode matches machine power to digging requirements automatically
- Eco mode minimizes fuel consumption for light applications
- One-touch low idle with automatic engine speed control
- Cat Grade with 2D improves operator efficiency by up to 45%
- Extended maintenance intervals reduce fluid and filter consumption
- Remote Flash and Remote Troubleshoot

#### Recycling

 The materials included in machines are categorized as below with approximate weight percentage. Because of variations of product configurations, the following values in the table may vary.

Material Type	Weight Percentage
Steel	84.65%
Iron	4.60%
Nonferrous Metal	1.71%
Mixed Metal	0.33%
Mixed-Metal and Nonmetal	2.20%
Plastic	0.07%
Rubber	1.54%
Mixed Nonmetallic	1.33%
Fluid	2.20%
Other	1.37%
Uncategorized	0.00%
Total	100%

 A machine with higher recyclability rate will ensure more efficient usage of valuable natural resources and enhance End-of-Life value of the product. According to ISO 16714 (Earthmoving machinery – Recyclability and recoverability – Terminology and calculation method), recyclability rate is defined as percentage by mass (mass fraction in percent) of the new machine potentially able to be recycled, reused, or both.

All parts in the bill of material are first evaluated by component type based on a list of components defined by the ISO 16714 and Japan CEMA (Construction Equipment Manufacturers Association) standards. Remaining parts are further evaluated for recyclability based on material type.

Because of variations of product configurations, the following value in the table may vary.

Recyclability-95%



# 315 Forestry Hydraulic Excavator

The Cat® 315 Forestry excavator is specially modified for the tough terrain of forestry applications. The machine features a tool control system to maximize the forestry work tools, a reinforced upper frame and a specially designed boom and stick for forestry. Count on the versatility of the 315 to perform the tasks you need for forestry operations.

#### **Machine Modifications to Meet Tough Terrain**

- One-Piece boom and 2.5 m (8'2") stick designed for forestry.
- Reinforced upper frame.
- Additional mesh screen and covers prevent entry of dry, dead debris.
- Optional single grouser 500 mm (20") shoe for improved traction on slopes.
- Special tool tray located in front of the cab structure.
- Mounting points for fire extinguisher are offered from factory.
- Safety features such as rear and right-hand side cameras and optional 360° Visibility.
- Machine protection including boom, swing drive covers and heavy duty bottom guard with openable gate under engine portion for cleaning.
- Tool control system for forestry to maximize harvester and grapple performance.



**Drive** 

Stick Cylinder - Bore

Stick Cylinder - Stroke

Bucket Cylinder - Bore

Bucket Cylinder - Stroke

Engine			
Engine Model	Cat® C3.6		
Net Power			
ISO 9249	80.9 kW	108 hp	
ISO 9249 (DIN)	110 hp (metric)		
Engine Power			
ISO 14396	82 kW	110 hp	
ISO 14396 (DIN)	111 hp (metr	ic)	
Bore	98 mm	4 in	
Stroke	120 mm	5 in	
Displacement	3.6 L	220 in <sup>3</sup>	
Biodiesel Capability	Up to B20 <sup>(1)</sup>		

- Meets U.S. EPA Tier 4 Final, EU Stage V, and Japan 2014 emission standards.
- No engine power derating required below 3000 m (9,840 ft) altitude.
- Advertised power is tested per the specified standard in effect at the time of manufacture.
- Net power advertised is the power available at the flywheel when the engine is equipped with fan, air intake system, exhaust system and alternator.
- Engine speed at 2,400 rpm.
- (1)Cat diesel engines are required to use ULSD (ultra-low sulfur diesel fuel with 15 ppm of sulfur or less) or ULSD blended with the following lower-carbon intensity fuels up to:
  - ✓ 20% biodiesel FAME (fatty acid methyl ester)\*
  - √ 100% renewable diesel, HVO (hydrogenated vegetable oil) and GTL (gas-to-liquid) fuels

Refer to guidelines for successful application. Please consult your Cat dealer or "Caterpillar Machine Fluids Recommendations" (SEBU6250) for details.

\*Engines with no aftertreatment devices can use higher blends, up to 100% biodiesel.

# Swing MechanismSwing Speed10.76 rpmMaximum Swing Torque35 kN·m25,815 lbf-ft

# Weights Operating Weight – Forest Harvester

15 300 kg 33,700 lb

• Standard undercarriage, Reach boom, R2.5 (8'2") stick, GDX 0.52 m<sup>3</sup> (0.68 yd<sup>3</sup>) bucket, 500 mm (20") single grouser shoes and 3.83 mt (8,440 lb) counterweight.

Operating Weight – Forest Grapple 15 100 kg 33,300 lb

Standard undercarriage, Reach boom, R2.5 (8'2") stick, GDX 0.52 m<sup>3</sup> (0.68 yd<sup>3</sup>) bucket, 500 mm (20") single grouser shoes and 3.83 mt (8,440 lb) counterweight.

Track		
Standard Track Shoes Width	500 mm	20 in
Optional Track Shoes Width	600 mm	24 in
Optional Track Shoes Width	700 mm	28 in
Number of Shoes (each side)	43	
Number of Track Rollers (each side)	6	
Number of Carrier Rollers (each side)	1	

Gradeability	35°/70%	
Maximum Travel Speed	5.6 km/h	3.5 mph
Maximum Drawbar Pull	129 kN	29,000 lbf
Hydraulic System		
Main System – Maximum Flow – Implement	276 L/min	73 gal/min
Maximum Pressure – Equipment – Normal	35 000 kPa	5,075 psi
Maximum Pressure – Travel	35 000 kPa	5,075 psi
Maximum Pressure – Swing	26 000 kPa	3,770 psi
Boom Cylinder – Bore	105 mm	4 in
Boom Cylinder – Stroke	1023 mm	40 in

115 mm

1147 mm

95 mm

939 mm

5 in

45 in

4 in

37 in

Service Refill Capacities		
Fuel Tank Capacity	187 L	49.4 gal
Cooling System	15 L	4.0 gal
Engine Oil	8 L	2.1 gal
Final Drive (each)	3 L	0.8 gal
Hydraulic System (including tank)	85 L	22.5 gal
Hydraulic Tank	72 L	19.0 gal
DEF Tank	21 L	5.5 gal

Standards	
Brakes	ISO 10265:2008
Cab/ROPS	ISO 12117-2:2008
Cab/FOGS	ISO 10262:1998

Sound Performance		
ISO 6395:2008 (external)	101 dB(A)	
ISO 6396:2008 (inside cab)	71 dB(A)	

- When properly installed and maintained, the cab offered by Caterpillar, when tested with doors and windows closed according to ANSI/SAE J1166 OCT98, meets OSHA and MSHA requirements for operator sound exposure limits in effect at time of manufacture.
- Hearing protection may be needed when operating with an open operator station and cab (when not properly maintained or doors/ windows open) for extended periods or in a noisy environment.

## **Weights and Ground Pressures**

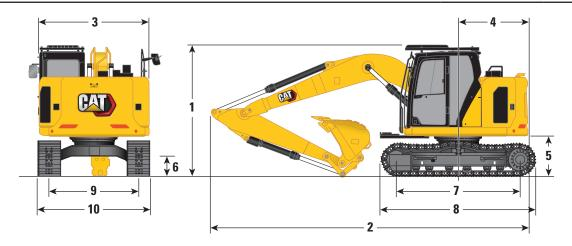
		m (20") user Shoes		m (20") user Shoes		m (24") user Shoes		m (28") user Shoes
	Weight	Ground Pressure	Weight	Ground Pressure	Weight	Ground Pressure	Weight	Ground Pressure
Base Machine Configurations	kg (lb)	kPa (psi)						
Base Frame with Track Rollers and Carrier Rollers								
3.83 mt (8,440 lb) Counterweight + Standard Undercarriage Base Machine for Harvester								
Reach Boom + R2.5 (8'2") Stick + 0.52 m <sup>3</sup> (0.68 yd <sup>3</sup> ) GDX Bucket	15 100 (33,300)	48.9 (7.1)	14 800 (32,600)	47.9 (7.0)	15 100 (33,300)	40.7 (5.9)	15 300 (33,700)	35.4 (5.1)
Reach Boom + R2.5 (8'2") Stick + 0.52 m <sup>3</sup> (0.68 yd <sup>3</sup> ) GDX Bucket + Blade	15 800 (34,800)	51.1 (7.4)	15 600 (34,400)	50.5 (7.3)	15 900 (35,100)	42.9 (6.2)	16 100 (35,500)	37.2 (5.4)
3.83 mt (8,440 lb) Counterweight + Standard Undercarriage Base Machine for Grapple								
Reach Boom + R2.5 (8'2") Stick + 0.52 m <sup>3</sup> (0.68 yd <sup>3</sup> ) GDX Bucket	15 100 (33,300)	48.9 (7.1)	14 800 (32,600)	47.9 (7.0)	15 100 (33,300)	40.7 (5.9)	15 300 (33,700)	35.4 (5.1)
Reach Boom + R2.5 (8'2") Stick + 0.52 m <sup>3</sup> (0.68 yd <sup>3</sup> ) GDX Bucket + Blade	15 900 (35,100)	51.5 (7.5)	15 600 (34,400)	50.5 (7.3)	15 900 (35,100)	42.9 (6.2)	16 100 (35,500)	37.2 (5.4)

All operating weights include a 90% fuel tank with 75 kg (165 lb) operator.

## **Major Component Weights**

	kg	lb
Base Machine Weight: including upper frame, standard undercarriage, counterweight, without boom, stick, bucket, boom cylinders, stick cylinder, bucket cylinders, tracks, blade, without 90% fuel tank, operator, blade		
With 3.83 mt (8,440 lb) Counterweight	10 840	23,90
With 3.83 mt (8,440 lb) Counterweight and Blade Compatible	11 160	24,60
Frack Shoes:		
500 mm (20") Single Grouser Track Shoes Forest	1720	3,80
500 mm (20") Triple Grouser Track Shoes	1440	3,20
600 mm (24") Triple Grouser Track Shoes	1690	3,70
700 mm (28") Triple Grouser Track Shoes with Additional Steps	1890	4,20
Two Boom Cylinders	240	50
Upper Structure (without counterweight, frame, 90% fuel tank, operator):		
Upper Structure for Forestry	2910	6,42
Weight of 90% Fuel Tank and 75 kg (165 lb) Operator	210	50
Blades (without lines, cylinders, frame modifications):		
2500 mm (8'2") Blade for use with 500 mm (20") Track Shoes	440	1,00
2600 mm (8'6") Blade for use with 600 mm (24") Track Shoes	490	1,10
2700 mm (8'10") Blade for use with 700 mm (30") Track Shoes	500	1,10
Counterweight:		
3.83 mt (8,440 lb) Counterweight	3830	8,40
Swing Frame:		
HD Swing Frame	1540	3,40
Jndercarriage:		
Base Frame with Standard Track Rollers and One Carrier Rollers	2560	5,60
Base Frame with Standard Track Rollers and One Carrier Rollers for Standard Undercarriage (Blade Compatible)	2850	6,30
Booms (including lines, pins, stick cylinder):		
Reach Boom 4.65 (15'3") for Harvester	890	2,00
Reach Boom 4.65 (15'3") for Grapple	920	2,00
Sticks (including lines, pins, bucket cylinder, bucket linkage):		
Reach Stick R2.5 (8'2") for Harvester	620	1,40
Reach Stick R2.5 (8'2") for Grapple	630	1,40
Buckets (without linkage, with tips and side cutters):		
0.45 m³ (0.59 yd³) GDX Bucket	390	90
0.45 m³ (0.59 yd³) HDX Bucket	460	1,00
0.52 m³ (0.68 yd³) GDX Bucket	430	90
0.52 m³ (0.68 yd³) HDX Bucket	480	1,10
0.57 m³ (0.74 yd³) GDX Bucket	440	1,00
0.63 m³ (0.82 yd³) GDX Bucket	460	1,00
0.52 m³ (0.68 yd³) HDX Skelton Bucket	450	1,00
Tamping	440	1,00
Tamping Rib Type	450	1,00
Two Bucket Pin	20	4
Guard:		
FOGS	120	30
Quick Coupler:		
Pin Grabber Quick Coupler	210	50

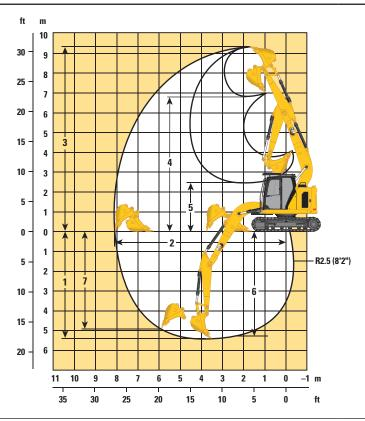
### **Dimensions**



Boom Option	Reach Boom 4.65 m (15'3")	
Stick Options	Reach	Stick
	R2.5 (8'2") fo	or Forestry
1 Machine Height (with triple grouser track shoes)*		
Top of Cab Height	2810 mm	9'3"
Top of FOGS Height	2960 mm	9'9"
Handrails Height	2860 mm	9'5"
With Boom/Stick/Bucket Installed (with stick cylinder lines)	2890 mm	9'6"
With Boom/Stick Installed (with stick cylinder lines)	2890 mm	9'6"
With Boom Installed (with stick cylinder lines)	2410 mm	7'11"
2 Machine Length (without blade):		
With Boom/Stick/Bucket Installed (with stick cylinder lines)	7310 mm	24'0"
With Boom/Stick Installed (with stick cylinder lines)	7310 mm	24'0"
With Boom Installed (with stick cylinder lines)	6440 mm	21'2"
Machine Length (with blade, blade rear):		
With Boom/Stick/Bucket Installed (with stick cylinder lines)	8000 mm	26'3"
With Boom/Stick Installed (with stick cylinder lines)	8000 mm	26'3"
With Boom Installed (with stick cylinder lines)	7130 mm	23'5"
<b>3</b> Upperframe Width	2480 mm	8'2"
4 Tail Swing Radius:		
3.83 mt (8,440 lb) Counterweight	1570 mm	5'2"
<b>5</b> Counterweight Clearance	880 mm	2'11"
<b>6</b> Ground Clearance	440 mm	1'5"
7 Track Length – Length to Center of Rollers	2780 mm	9'1"
8 Track Length	3490 mm	11'5"
9 Track Gauge	1990 mm	6'6"
10 Track Width/Undercarriage Width:		
500 mm (20") Shoes	2490 mm	8'2"
600 mm (24") Shoes	2590 mm	8'6"
700 mm (28") Shoes (with steps)	2690 mm	8'10"
Bucket Type	GE	ΟX
Bucket Capacity	$0.52 \text{ m}^3$	0.68 yd <sup>3</sup>
Bucket Tip Radius	1230 mm	4'0"

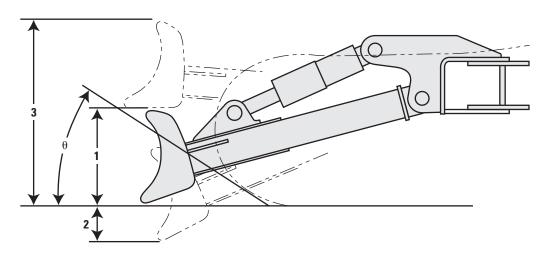
<sup>\*</sup>For models with single grouser track shoes add 30 mm (1.2") to machine height dimensions.

## **Working Ranges and Forces**



Boom Option	Reach 4.65 m			
Stick Options	Reach	Reach Stick		
	R2.5 (8'2") f	or Forestry		
1 Maximum Digging Depth	5480 mm	18'0"		
2 Maximum Reach at Ground Line	8220 mm	27'0"		
3 Maximum Cutting Height	9330 mm	30'7"		
4 Maximum Loading Height	6860 mm	22'6"		
5 Minimum Loading Height	2520 mm	8'3"		
<b>6</b> Maximum Depth Cut for 2440 mm (8'0") Level Bottom	5270 mm	17'3"		
7 Maximum Vertical Wall Digging Depth	4980 mm	16'4"		
Minimum Working Equipment Radius	1980 mm	6'6"		
Bucket Digging Force (ISO)	98.43 kN	22,130 lbf		
Stick Digging Force (ISO)	66.51 kN	14,950 lbf		
Bucket Type	GE	GDX		
Bucket Capacity	0.52 m <sup>3</sup>	0.68 yd <sup>3</sup>		
Bucket Tip Radius	1230 mm	4'0"		

## **Blade Working Ranges**



Blade Options	2500 (8'2		2600 (8'6		2700 (8'10	
1 Blade Height	616 mm	2'0"	616 mm	2'0"	616 mm	2'0"
2 Maximum Lowering Depth from Ground	550 mm	1'10"	550 mm	1'10"	550 mm	1'10"
3 Maximum Raising Height above Ground	1018 mm	3'4"	1018 mm	3'4"	1018 mm	3'4"
9 Approach Angle	23'	0	23	0	23	0

## **315 Forestry Standard and Optional Equipment**

## **Standard and Optional Equipment**

Standard and optional equipment may vary. Consult your Cat dealer for details.

	Standard	Optional
BOOMS, STICKS AND LINKAGES		
4.65 m (15'3") Reach boom	✓	
2.5 m (8'2") Reach stick	✓	
Bucket linkage, without lifting eye <sup>(1)</sup>	✓	
CAB		
ROPS	✓	
High-resolution 254 mm (10") LCD touch screen monitor*	✓	
Auto bi-level air conditioner	✓	
Jog dial and shortcut keys for monitor control	✓	
Keyless push-to-start engine control	✓	
Height-adjustable console	✓	
Tilt-up left-side console	✓	
Heated air-suspension seat	✓	
51 mm (2") seat belt	✓	
Monitor integrated Bluetooth® radio with USB/Aux ports	✓	
12V DC outlets	✓	
Document storage	✓	
Overhead storage and rear storage with nets	✓	
Beverage holder	✓	
Cup holder	✓	
Openable two-piece front window	✓	
Rear window emergency exit	✓	
Radial wiper with washer	✓	
Openable polycarbonate skylight hatch	✓	
LED dome light	✓	
Roller front sunscreen	✓	
Roller rear sunscreen		✓
Washable floor mat	✓	
Beacon ready	✓	
Cat Stick Steer		✓
Auxiliary relay		✓

(1)Optiona	l for F	Harvester
------------	---------	-----------

<sup>\*</sup>Only for use with 360° visibility.

	Standard	Optional
CAT TECHNOLOGY		2 P.1. 2.1.41
Cat Product Link™	✓	
Remote Flash	✓	
Remote Troubleshoot	✓	
Auto Hammer Stop	✓	
Work tool recognition	✓	
Work tool tracking**	✓	
ELECTRICAL SYSTEM		
Maintenance free battery	✓	
Centralized electrical disconnect switch	✓	
LED chassis light, left-hand/right-hand boom lights	✓	
LED cab light for FOGS	✓	
Programmable time-delay LED working lights	✓	
ENGINE		
Cat C3.6 single turbo diesel engine	✓	
Three selectable modes: Power, Smart, Eco	✓	
One-touch low idle with automatic engine speed control	✓	
Automatic engine shutdown	✓	
52° C (125° F) high-ambient cooling capacity without derate	✓	
−25° C (−13° F) cold start capability	✓	
Electric fuel priming pump	✓	
Variable speed fan	✓	
Single fuel filtration system	✓	
Sealed double element air filter with integrated pre-cleaner	<b>√</b>	

<sup>\*\*</sup>Requires PL161 attachment locator on work tool and Bluetooth receiver on machine.

(continued on next page)

## **315 Forestry Standard and Optional Equipment**

## Standard and Optional Equipment (continued)

Standard and optional equipment may vary. Consult your Cat dealer for details.

	Standard	Optional
HYDRAULIC SYSTEM		
Boom and stick regeneration circuits	✓	
Automatic hydraulic oil warm up	✓	
Automatic two-speed travel	✓	
Electric main control valve	✓	
Boom and stick drift reduction valve	✓	
Swing drive, without fine swing control function	✓	
Electric boom snubber	✓	
High-pressure line	✓	
Medium-pressure line <sup>(2)</sup>		✓
Medium-pressure line and drain line		✓
SAFETY AND SECURITY		
Rear and right-side-view cameras		✓
360° visibility for FOGS		✓
Ground level engine shutoff switch	✓	
Swing alarm		✓
Service platform with anti-skid plate and countersunk bolts	✓	
Signaling/warning horn	✓	
FOGS (not compatible with cab light cover, rain protector)	✓	
SERVICE AND MAINTENANCE		
Grouped engine oil and fuel filters	✓	
Ground level engine oil dipstick	✓	
S·O·S <sup>SM</sup> sampling ports	✓	
Integrated vehicle health management system		<b>√</b>

	Standard	Optional
UNDERCARRIAGE AND STRUCTURES		
Standard undercarriage	✓	
500 mm (20") triple grouser track shoes		✓
500 mm (20") single grouser track shoes		✓
600 mm (24") triple grouser track shoes		✓
700 mm (28") triple grouser track shoes		✓
Grease lubricated track link	✓	
2500 mm (8'2") blade		✓
2600 mm (8'6") blade		✓
2700 mm (8'10") blade		✓
Center track guiding guards	✓	
HD bottom guards (openable gate	✓	
under engine)		
HD travel motor guards	✓	
Swivel guards	✓	
3.83 mt (8,440 lb) counterweight	✓	
Tie-down points (ISO 15818:2017 compliant)	✓	

<sup>(2)</sup>For Grapple only

## **315 Forestry Attachments**

#### **Dealer Installed Kits and Attachments**

Attachments may vary. Consult your Cat dealer for details.

#### CAB

- Left-hand and right-hand electrical pedal (two-way) for tool control
- Dual exit rear window kit
- Rain protector plus cab light cover
- Front windshield laminated glass (P5A glass, EU demolition regulation)
- Key fob (for use with Bluetooth receiver)

#### **GUARDS**

- Mesh guard full front (not compatible with cab light cover, rain protector)
- Mesh guard lower half front
- Full protecting vandalism guard

#### **SAFETY AND SECURITY**

• 76 mm (3") retractable seat belt

#### **OTHER ATTACHMENTS**

• Grease gun holder



# 315 Demolition Hydraulic Excavator

The Cat® 315 Demolition excavator is purpose built for the rigor of demolition applications. The machine features a reinforced upper frame, as well as a specially designed boom and stick for demolition. The 315 is ready to help you tear through your next job.

#### **Machine Modifications for Demolition**

- One-piece boom with lifting eye and 2.5 m (8'2") HD stick designed for demolition.
- Reinforced upper frame.
- Two counterweight options for added machine stability.
- Optional frontless configuration for the flexibility to match the machine front to your specific application.
- Demolition cab with better visibility, laminated windshield and skylight wiper.
- Safety features such as rear and right-hand side cameras and optional 360° Visibility.
- Shovel crane function is available as optional.
- Front less configuration is available.



Engine		
Engine Model	Cat® C3.6	
Net Power		
ISO 9249	80.9 kW	108 hp
ISO 9249 (DIN)	110 hp (metr	ric)
Engine Power		
ISO 14396	82 kW	110 hp
ISO 14396 (DIN)	111 hp (metr	ric)
Bore	98 mm	4 in
Stroke	120 mm	5 in
Displacement	3.6 L	220 in <sup>3</sup>
Biodiesel Capability	Up to B20(1)	

- Meets U.S. EPA Tier 4 Final, EU Stage V, and Japan 2014 emission standards.
- No engine power derating required below 3000 m (9,840 ft) altitude.
- Advertised power is tested per the specified standard in effect at the time of manufacture.
- Net power advertised is the power available at the flywheel when the engine is equipped with fan, air intake system, exhaust system and alternator.
- Engine speed at 2,400 rpm.
- (1)Cat diesel engines are required to use ULSD (ultra-low sulfur diesel fuel with 15 ppm of sulfur or less) or ULSD blended with the following lower-carbon intensity fuels up to:
  - ✓ 20% biodiesel FAME (fatty acid methyl ester)\*
  - √ 100% renewable diesel, HVO (hydrogenated vegetable oil) and GTL (gas-to-liquid) fuels

Refer to guidelines for successful application. Please consult your Cat dealer or "Caterpillar Machine Fluids Recommendations" (SEBU6250) for details.

\*Engines with no aftertreatment devices can use higher blends, up to 100% biodiesel.

# Swing MechanismSwing Speed10.76 rpmMaximum Swing Torque35 kN·m25,815 lbf-ft

Weights		
Operating Weight	13 500 kg	29,800 lb

 Standard undercarriage, Reach boom, HD R2.5 (8'2") stick, HDX 0.52 m³ (0.68 yd³) bucket, 500 mm (20") triple grouser shoes and 2.53 mt (5,580 lb) counterweight.

Track		
Standard Track Shoes Width	500 mm	20 in
Number of Shoes (each side)	43	
Number of Track Rollers (each side)	6	
Number of Carrier Rollers (each side)	1	

Drive		
Gradeability	35°/70%	
Maximum Travel Speed	5.6 km/h	3.5 mph
Maximum Drawbar Pull	129 kN	29,000 lbf

Hydraulic System		
Main System – Maximum Flow – Implement	276 L/min	73 gal/min
Maximum Pressure – Equipment – Normal	35 000 kPa	5,075 psi
Maximum Pressure – Travel	35 000 kPa	5,075 psi
Maximum Pressure – Swing	26 000 kPa	3,770 psi
Boom Cylinder – Bore	105 mm	4 in
Boom Cylinder – Stroke	1023 mm	40 in
Stick Cylinder – Bore	115 mm	5 in
Stick Cylinder – Stroke	1147 mm	45 in
Demolition Bucket Cylinder – Bore	105 mm	4 in
Demolition Bucket Cylinder – Stroke	1103 mm	43 in

Service Refill Capacities		
Fuel Tank Capacity	187 L	49.4 gal
Cooling System	15 L	4.0 gal
Engine Oil	8 L	2.1 gal
Final Drive (each)	3 L	0.8 gal
Hydraulic System (including tank)	85 L	22.5 gal
Hydraulic Tank	72 L	19.0 gal
DEF Tank	21 L	5.5 gal

Standards	
Brakes	ISO 10265:2008
Cab/ROPS	ISO 12117-2:2008
Cab/FOGS	ISO 10262:1998

<b>Sound Performance</b>		
ISO 6395:2008 (external)	101 dB(A)	
ISO 6396:2008 (inside cab)	71 dB(A)	

- When properly installed and maintained, the cab offered by Caterpillar, when tested with doors and windows closed according to ANSI/SAE J1166 OCT98, meets OSHA and MSHA requirements for operator sound exposure limits in effect at time of manufacture.
- Hearing protection may be needed when operating with an open operator station and cab (when not properly maintained or doors/ windows open) for extended periods or in a noisy environment.

## **Weights and Ground Pressures**

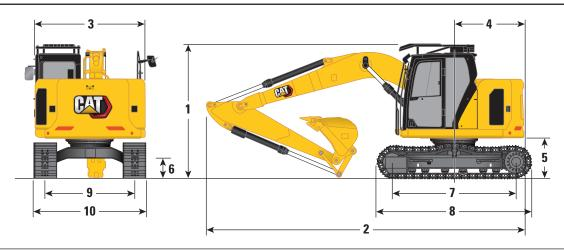
	500 mm (20") Triple Grouser Shoes	
	Weight	Ground Pressure
Base Machine Configurations	kg (lb)	kPa (psi)
Base Frame with Track Rollers and Carrier Rollers		
2.53 mt (5,580 lb) Counterweight + Standard Undercarriage Base Machine		
Reach Boom + R2.5 (8'2") HD Stick + 0.52 m <sup>3</sup> (0.68 yd <sup>3</sup> ) HDX Bucket	13 500 (29,800)	43.7 (6.3)
3.83 mt (8,440 lb) Counterweight + Standard Undercarriage Base Machine		
Reach Boom + R3.0 (9'8") HD Stick + 0.52 m <sup>3</sup> (0.68 yd <sup>3</sup> ) HDX Bucket	14 700 (32,400)	47.6 (6.9)

All operating weights include a 90% fuel tank with 75 kg (165 lb) operator.

## **Major Component Weights**

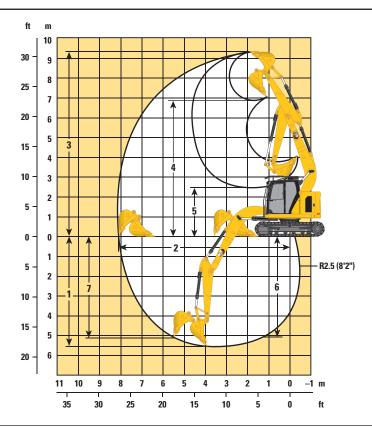
	kg	lb
Base Machine Weight: including upper frame, standard undercarriage, counterweight, without boom, stick,		
bucket, boom cylinders, stick cylinder, bucket cylinders, tracks, blade, without 90% fuel tank, operator  With 2.53 mt (5,580 lb) Counterweight	9450	20,800
With 3.83 mt (8,440 lb) Counterweight	10 610	23,400
Track Shoes:	10 010	23,400
500 mm (20") Triple Grouser Track Shoes	1440	3,200
Two Boom Cylinders		5,200
<del>-</del>	240	300
Upper Structure (without counterweight, frame, 90% fuel tank, operator):	2020	C 420
Upper Structure for Demolition	2920	6,430
Weight of 90% Fuel Tank and 75 kg (165 lb) Operator	210	500
Counterweights:	2520	<b>5</b> 600
2.53 mt (5,580 lb) Counterweight	2530	5,600
3.83 mt (8,440 lb) Counterweight	3830	8,400
Swing Frame:		
HD Swing Frame	1540	3,400
Undercarriage:		
Base Frame with Standard Track Rollers and One Carrier Rollers for Standard Undercarriage	2560	5,600
Booms (including lines, pins, stick cylinder):		
Reach Boom 4.65 m (15'3")	920	2,000
Reach Boom 4.65 m (15'3")	930	2,000
Sticks (including lines, pins, bucket cylinder, bucket linkage):		
Reach Stick R2.5 (8'2")	630	1,400
HD Reach Stick R2.5 (8'2")	780	1,700
Buckets (without linkage, with tips and side cutters):		
0.45 m³ (0.59 yd³) GDX Bucket	390	900
0.45 m³ (0.59 yd³) HDX Bucket	460	1,000
0.52 m³ (0.68 yd³) GDX Bucket	430	900
0.52 m³ (0.68 yd³) HDX Bucket	480	1,100
0.57 m³ (0.74 yd³) GDX Bucket	440	1,000
0.63 m³ (0.82 yd³) GDX Bucket	460	1,000
0.52 m³ (0.68 yd³) HDX Skelton Bucket	450	1,000
Tamping	440	1,000
Tamping Rib Type	450	1,000
Two Bucket Pin	20	40
Guard:		
FOGS	120	300
Quick Coupler:	120	300
Pin Grabber Quick Coupler	210	500

### **Dimensions**



		olition Reach Boom 4.65 m (15'3")	
Stick Option		Demolition Reach Stick R2.5 (8'2")	
1 Machine Height:			
Top of Cab Height	2810 mm	9'3"	
Top of Demolition Guard Height	3010 mm	9'11"	
Handrails Height	2860 mm	9'5"	
With Boom/Stick/Bucket Installed (with stick cylinder lines)	2890 mm	9'6"	
With Boom/Stick Installed (with stick cylinder lines)	2890 mm	9'6"	
With Boom Installed (with stick cylinder lines)	2410 mm	7'11"	
2 Machine Length:			
With Boom/Stick/Bucket Installed (with stick cylinder lines)	7310 mm	24'0"	
With Boom/Stick Installed (with stick cylinder lines)	7310 mm	24'0"	
With Boom Installed (with stick cylinder lines)	6440 mm	21'2"	
<b>3</b> Upperframe Width	2480 mm	8'2"	
4 Tail Swing Radius:			
2.53 mt (5,580 lb) Counterweight	1490 mm	4'11"	
3.83 mt (8,440 lb) Counterweight	1570 mm	5'2"	
<b>5</b> Counterweight Clearance	880 mm	2'11"	
<b>6</b> Ground Clearance	440 mm	1'5"	
7 Track Length – Length to Center of Rollers	2780 mm	9'1"	
8 Overall Track Length	3490 mm	11'5"	
9 Track Gauge	1990 mm	6'6"	
10 Track Width/Undercarriage Width:			
500 mm (20") Shoes	2490 mm	8'2"	
Bucket Type	Н	HDX	
Bucket Capacity	$0.52 \text{ m}^3$	0.68 yd <sup>3</sup>	
Bucket Tip Radius	1230 mm	4'0"	

## **Working Ranges and Forces**



		olition Reach Boom 4.65 m (15'3")	
Stick Option		Demolition Reach Stick R2.5 (8'2")	
1 Maximum Digging Depth	5520 mm	18'1"	
2 Maximum Reach at Ground Line	8250 mm	27'1"	
3 Maximum Cutting Height	9360 mm	30'9"	
4 Maximum Loading Height	6830 mm	22'5"	
5 Minimum Loading Height	2490 mm	8'2"	
<b>6</b> Maximum Depth Cut for 2440 mm (8'0") Level Bottom	5090 mm	16'8"	
7 Maximum Vertical Wall Digging Depth	5190 mm	17'0"	
Minimum Working Equipment Radius	2060 mm	6'9"	
Bucket Digging Force (ISO)	84.50 kN	19,000 lbf	
Stick Digging Force (ISO)	64.20 kN	14,430 lbf	
Bucket Type	Н	HDX	
Bucket Capacity	0.52 m <sup>3</sup>	0.68 yd <sup>3</sup>	
Bucket Tip Radius	1230 mm	4'0"	

## **315 Demolition Standard and Optional Equipment**

### **Standard and Optional Equipment**

Standard and optional equipment may vary. Consult your Cat dealer for details.

	Standard	Optional
BOOMS, STICKS AND LINKAGES		
4.65 m (15'3") Demolition Reach boom	✓	
2.5 m (8'2") HD Demolition Reach stick	✓	
Bucket linkage, without lifting eye, demolition	✓	
Bucket linkage, with lifting hook for shovel crane, demolition	✓	
CAB		
ROPS	✓	
High-resolution 254 mm (10") LCD touchscreen monitor	✓	
Automatic bi-level air conditioner	✓	
Jog dial and shortcut keys for monitor control	✓	
Keyless push-to-start engine control	✓	
Height-adjustable console, infinite with no tool	✓	
Tilt-up left-side console	✓	
Heated air-suspension seat	✓	
51 mm (2") orange seat belt	✓	
Flash light harness	✓	
12V DC outlets	✓	
Document storage	✓	
Overhead storage and rear storage with nets	✓	
Beverage holder	✓	
Cup holder	✓	
Dome and lower LED interior lights	✓	
Openable two-piece front window	✓	
Rear window emergency exit	✓	
Fixed one-piece windshield	✓	
Parallel wiper with washer	✓	
Sky wiper installation capability	✓	
Head guard installation capability	✓	
Top guard installation capability	✓	
Roller front sunscreen	✓	
Washable floor mat	✓	
Beacon ready	✓	
Cat Stick Steer		✓
Auxiliary relay		✓

	Standard	Optional
CAT TECHNOLOGY		
Cat Product Link <sup>TM</sup>	✓	
Remote Flash	✓	
Remote Troubleshoot	✓	
Auto Hammer Stop	✓	
Work tool recognition	✓	
Work tool tracking*	✓	
ELECTRICAL SYSTEM		
Maintenance free battery	✓	
Centralized electrical disconnect switch	✓	
LED chassis light, left-hand/right-hand boom lights	✓	
LED cab light		✓
LED cab light with light cover and rain protector		✓
Programmable time-delay LED working lights	✓	
360° lighting		✓
ENGINE		
Cat C3.6 single turbo diesel engine	✓	
Three selectable modes: Power, Smart, Eco	✓	
One-touch low idle with automatic engine speed control	✓	
Automatic engine shutdown	✓	
52° C (125° F) high-ambient cooling capacity without derate	✓	
−25° C (−13° F) cold start capability	✓	
Electric fuel priming pump	✓	
Variable speed fan	✓	
Single fuel filtration system	✓	
Sealed double element air filter with integrated pre-cleaner	✓	

<sup>\*</sup>Requires PL161 attachment locator on work tool and Bluetooth receiver on machine.

(continued on next page)

# **315 Demolition Standard and Optional Equipment**

## Standard and Optional Equipment (continued)

Standard and optional equipment may vary. Consult your Cat dealer for details.

	Standard	Optional
HYDRAULIC SYSTEM		
Boom and stick regeneration circuits	✓	
Automatic hydraulic oil warm up	✓	
Automatic two-speed travel	✓	
Electric main control valve	✓	
Boom and stick drift reduction valve	✓	
Boom lowering check valve	✓	
Stick lowering check valve	✓	
Swing drive, without fine swing control function	✓	
Electric boom snubber	✓	
High-pressure line	✓	
Medium-pressure line		✓
Quick coupler line		✓
SAFETY AND SECURITY		
Rear and right-side-view cameras		✓
360° visibility		✓
Ground level engine shutoff switch	✓	
Swing alarm		✓
Service platform with anti-skid plate and countersunk bolts	✓	
Signaling/warning horn	✓	

<b>✓</b>
<b>√</b>
<b>√</b>
✓
✓
✓
✓

## **315 Demolition Attachments**

#### **Dealer Installed Kits and Attachments**

Attachments may vary. Consult your Cat dealer for details.

#### CAB

- Left-hand and right-hand electrical pedal (two-way) for tool control
- Dual exit rear window kit
- Rain protector plus cab light cover
- Front windshield laminated glass (P5A glass, EU demolition regulation)
- Key fob (for use with Bluetooth receiver)

#### **GUARDS**

- FOGS (not compatible with cab light cover, rain protector)
- Mesh guard full front (not compatible with cab light cover, rain protector)
- · Mesh guard lower half front
- Full protecting vandalism guard

#### **SAFETY AND SECURITY**

• 76 mm (3") retractable seat belt

#### **OTHER ATTACHMENTS**

• Grease gun holder



# 315 Tunneling Hydraulic Excavator

The Cat® 315 Tunneling excavator is a specially modified design to meet the harsh conditions of underground applications. The machine features a reinforced upper and lower frame, as well as a specially designed boom and stick for tunneling. Other modifications include hammer return hydraulic oil filter, silicone sealing for each electrical component, a simplified cab, and specific safety features.

# Machine Modifications to Meet Harsh Working Conditions

- One-Piece boom and 2.5 m (8'2") HD stick designed for tunneling.
- Reinforced upper and lower frames to match the toughest conditions found underground.
- All electrical harness connections are protected by extra silicone to avoid water entry.
- Simplified cab. Mounting points for fire extinguisher are offered from factory.
- Regulatory features such as extra flashlight for visibility and shovel crane for safe lifting operation.
- Safety features such as rear and right-hand side cameras and optional 360° Visibility.
- Machine protection including HD bottom guards, bucket cylinder quard sleeve.



Engine		
Engine Model	Cat® C3.6	
Net Power		
ISO 9249	80.9 kW	108 hp
ISO 9249 (DIN)	110 hp (metr	ic)
Engine Power		
ISO 14396	82 kW	110 hp
ISO 14396 (DIN)	111 hp (metr	ic)
Bore	98 mm	4 in
Stroke	120 mm	5 in
Displacement	3.6 L	220 in <sup>3</sup>
Biodiesel Capability	Up to B20 <sup>(1)</sup>	

- Meets U.S. EPA Tier 4 Final, EU Stage V, and Japan 2014 emission standards.
- No engine power derating required below 3000 m (9,840 ft) altitude.
- Advertised power is tested per the specified standard in effect at the time of manufacture.
- Net power advertised is the power available at the flywheel when the engine is equipped with fan, air intake system, exhaust system and alternator.
- Engine speed at 2,400 rpm.
- (1)Cat diesel engines are required to use ULSD (ultra-low sulfur diesel fuel with 15 ppm of sulfur or less) or ULSD blended with the following lower-carbon intensity fuels up to:
  - ✓ 20% biodiesel FAME (fatty acid methyl ester)\*
  - √ 100% renewable diesel, HVO (hydrogenated vegetable oil) and GTL (gas-to-liquid) fuels

Refer to guidelines for successful application. Please consult your Cat dealer or "Caterpillar Machine Fluids Recommendations" (SEBU6250) for details.

\*Engines with no aftertreatment devices can use higher blends, up to 100% biodiesel.

# Swing Mechanism Swing Speed 10.76 rpm Maximum Swing Torque 35 kN·m 25,815 lbf-ft

Weights		
Operating Weight	13 500 kg	29,800 lb

• Standard undercarriage for Tunneling, HD Reach boom, HD R2.5 (8'2") stick, HDX 0.52 m³ (0.68 yd³) bucket, 500 mm (20") triple grouser shoes and 2.53 mt (5,580 lb) counterweight.

Track		
Standard Track Shoes Width	500 mm	20 in
Number of Shoes (each side)	43	
Number of Track Rollers (each side)	6	
Number of Carrier Rollers (each side)	1	

Drive		
Gradeability	35°/70%	
Maximum Travel Speed	5.6 km/h	3.5 mph
Maximum Drawbar Pull	129 kN	29,000 lbf

Hydraulic System		
Main System – Maximum Flow – Implement	276 L/min	73 gal/min
Maximum Pressure – Equipment – Normal	35 000 kPa	5,075 psi
Maximum Pressure – Travel	35 000 kPa	5,075 psi
Maximum Pressure – Swing	26 000 kPa	3,770 psi
Boom Cylinder – Bore	105 mm	4 in
Boom Cylinder – Stroke	1023 mm	40 in
Stick Cylinder – Bore	115 mm	5 in
Stick Cylinder – Stroke	1147 mm	45 in
Bucket Cylinder – Bore	95 mm	4 in
Bucket Cylinder – Stroke	939 mm	37 in

<b>Service Refill Capacities</b>		
Fuel Tank Capacity	187 L	49.4 gal
Cooling System	15 L	4.0 gal
Engine Oil	8 L	2.1 gal
Final Drive (each)	3 L	0.8 gal
Hydraulic System (including tank)	85 L	22.5 gal
Hydraulic Tank	72 L	19.0 gal
DEF Tank	21 L	5.5 gal

Standards	
Brakes	ISO 10265:2008
Cab/ROPS	ISO 12117-2:2008
Cab/FOGS	ISO 10262:1998

Sound Performance		
ISO 6395:2008 (external)	101 dB(A)	
ISO 6396:2008 (inside cab)	71 dB(A)	

- When properly installed and maintained, the cab offered by Caterpillar, when tested with doors and windows closed according to ANSI/SAE J1166 OCT98, meets OSHA and MSHA requirements for operator sound exposure limits in effect at time of manufacture.
- Hearing protection may be needed when operating with an open operator station and cab (when not properly maintained or doors/ windows open) for extended periods or in a noisy environment.

## **Weights and Ground Pressures**

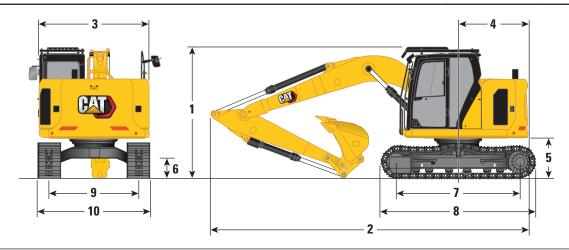
	500 mm (20") Triple Grouser Shoes	
	Weight	Ground Pressure
Base Machine Configurations	kg (lb)	kPa (psi)
Base Frame with Track Rollers and Carrier Rollers		
2.53 mt (5,580 lb) Counterweight + Standard Undercarriage Base Machine		
HD Reach Boom + R2.5 (8'2") HD Stick + 0.52 m <sup>3</sup> (0.68 yd <sup>3</sup> ) HDX Bucket	13 500 (29,800)	43.7 (6.3)
HD Reach Boom + R2.5 (8'2") HD Stick + 0.52 m <sup>3</sup> (0.68 yd <sup>3</sup> ) HDX Bucket + Blade	14 200 (31,300)	46.0 (6.7)

All operating weights include a 90% fuel tank with 75 kg (165 lb) operator.

## **Major Component Weights**

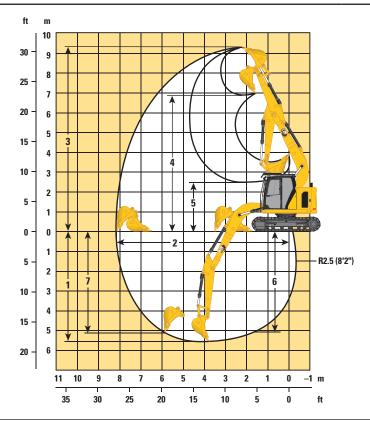
	kg	lb
Base Machine Weight: including upper frame, standard undercarriage, counterweight, without boom, stick, bucket, boom cylinders, stick cylinder, bucket cylinders, tracks, blade, without 90% fuel tank, operator		
With 2.53 mt (5,580 lb) Counterweight	9210	20,300
With 2.53 mt (5,580 lb) Counterweight and Blade Compatible	9490	20,900
Track Shoes:	7 17 0	20,700
500 mm (20") Triple Grouser Track Shoes	1440	3,200
Two Boom Cylinders	240	500
Upper Structure (without counterweight, frame, 90% fuel tank, operator):	210	200
Upper Structure for Tunneling	2780	6,130
Weight of 90% Fuel Tank and 75 kg (165 lb) Operator	210	500
Blade (without lines, cylinders, frame modifications):		
2500 mm (8'2") Blade	440	1,000
Counterweight:		,,,,
2.53 mt (5,580 lb) Counterweight	2530	5,600
Swing Frame:		
HD Swing Frame	1540	3,400
Undercarriage:		
Base Frame with Standard Track Rollers and One Carrier Rollers for Standard Undercarriage for Tunneling	2440	5,400
Base Frame with Standard Track Rollers and One Carrier Rollers for Standard Undercarriage	2720	6,000
(blade compatible) for Tunneling		
Boom (including lines, pins, stick cylinder):		
HD Reach Boom 4.65 m (15'3") with HP and Hammer Return Filter for Tunneling	1120	2,500
Stick (including lines, pins, bucket cylinder, bucket linkage:		
HD Reach Stick R2.5 (8'2") with HP for Tunneling	730	1,600
Buckets (without linkage, with tips and side cutters):		
0.45 m <sup>3</sup> (0.59 yd <sup>3</sup> ) GDX Bucket	390	900
0.45 m <sup>3</sup> (0.59 yd <sup>3</sup> ) HDX Bucket	460	1,000
0.52 m <sup>3</sup> (0.68 yd <sup>3</sup> ) GDX Bucket	430	900
0.52 m <sup>3</sup> (0.68 yd <sup>3</sup> ) HDX Bucket	480	1,100
0.57 m³ (0.74 yd³) GDX Bucket	440	1,000
0.63 m³ (0.82 yd³) GDX Bucket	460	1,000
0.52 m³ (0.68 yd³) HDX Skelton Bucket	450	1,000
Tamping	440	1,000
Tamping Rib Type	450	1,000
Two Bucket Pin	20	40
Guard:		
FOGS	120	300
Quick Coupler:		
Pin Grabber Quick Coupler	210	500

### **Dimensions**



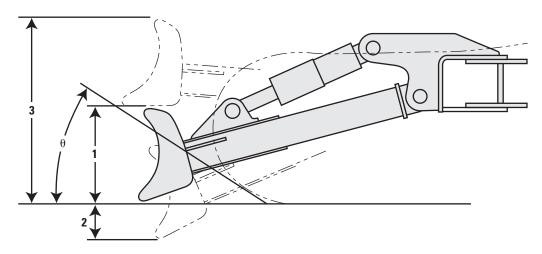
Boom Option	HD Reach Boom 4.65 m (15'3")		
Stick Options	HD Read	HD Reach Stick R2.5 (8'2")	
	R2.5 (		
1 Machine Height:			
Top of Cab Height	2810 mm	9'3"	
Top of FOGS Height	2960 mm	9'9"	
Handrails Height	2860 mm	9'5"	
With Boom/Stick/Bucket Installed (with stick cylinder lines)	2890 mm	9'6"	
With Boom/Stick Installed (with stick cylinder lines)	2890 mm	9'6"	
With Boom Installed (with stick cylinder lines)	2410 mm	7'11"	
2 Machine Length (without blade):			
With Boom/Stick/Bucket Installed (with stick cylinder lines)	7310 mm	24'0"	
With Boom/Stick Installed (with stick cylinder lines)	7310 mm	24'0"	
With Boom Installed (with stick cylinder lines)	6440 mm	21'2"	
Machine Length (with blade, blade rear):			
With Boom/Stick/Bucket Installed (with stick cylinder lines)	8000 mm	26'3"	
With Boom/Stick Installed (with stick cylinder lines)	8000 mm	26'3"	
With Boom Installed (with stick cylinder lines)	7130 mm	23'5"	
3 Upperframe Width	2480 mm	8'2"	
4 Tail Swing Radius:			
2.53 mt (5,580 lb) Counterweight	1490 mm	4'11"	
<b>5</b> Counterweight Clearance	880 mm	2'11"	
<b>6</b> Ground Clearance	440 mm	1'5"	
7 Track Length – Length to Center of Rollers	2780 mm	9'1"	
8 Overall Track Length	3490 mm	11'5"	
9 Track Gauge	1990 mm	6'6"	
10 Track Width/Undercarriage Width:			
500 mm (20") Shoes	2490 mm	8'2"	
Bucket Type	Н	DΧ	
Bucket Capacity	0.52 m <sup>3</sup>	0.68 yd <sup>3</sup>	
Bucket Tip Radius	1230 mm	4'0"	

## **Working Ranges and Forces**



Boom Option		HD Reach Boom 4.65 m (15'3")	
Stick Options	HD Read	HD Reach Stick	
	R2.5 (	R2.5 (8'2")	
1 Maximum Digging Depth	5520 mm	18'1"	
2 Maximum Reach at Ground Line	8250 mm	27'1"	
3 Maximum Cutting Height	9360 mm	30'9"	
4 Maximum Loading Height	6830 mm	22'5"	
5 Minimum Loading Height	2490 mm	8'2"	
<b>6</b> Maximum Depth Cut for 2440 mm (8'0") Level Bottom	5090 mm	16'8"	
7 Maximum Vertical Wall Digging Depth	5190 mm	17'0"	
Minimum Working Equipment Radius	1980 mm	6'6"	
Bucket Digging Force (ISO)	85.20 kN	19,150 lbf	
Stick Digging Force (ISO)	64.00 kN	14,390 lbf	
Bucket Type	HD	HDX	
Bucket Capacity	$0.52 \text{ m}^3$	0.68 yd <sup>3</sup>	
Bucket Tip Radius	1230 mm	4'0"	

## **Blade Working Ranges**



Blade Options	2500 mi (8'2")	m
1 Blade Height	616 mm	2'0"
2 Maximum Lowering Depth from Ground	550 mm	1'10"
3 Maximum Raising Height above Ground	1018 mm	3'4"
<b>0</b> Approach Angle	23°	

## **315 Tunneling Standard and Optional Equipment**

### **Standard and Optional Equipment**

Standard and optional equipment may vary. Consult your Cat dealer for details.

	Standard	Optional
BOOMS, STICKS AND LINKAGES		
4.65 m (15'3") HD Reach boom for tunneling	✓	
2.5 m (8'2") HD Reach stick for tunneling	✓	
Bucket linkage, with lifting hook for		✓
shovel crane, tunneling		
CAB		
ROPS	✓	
High-resolution 203 mm (8") LCD touch screen monitor	✓	
High-resolution 254 mm (10") LCD touch screen monitor*		✓
Automatic bi-level air conditioner	✓	
Jog dial and shortcut keys for monitor control	✓	
Keyless push-to-start engine control	✓	
Height-adjustable console	✓	
Tilt-up left-side console	✓	
Mechanical-suspension seat	✓	
51 mm (2") seat belt	✓	
Cab and machine harness connectors sealed with silicone	✓	
Flash light harness	✓	
12V DC outlets	✓	
Document storage	✓	
Beverage holder	✓	
Cup holder	✓	
Openable two-piece front window	✓	
Rear window emergency exit	✓	
Upper radial wiper with washer	✓	
Openable steel hatch	✓	
LED dome lights	✓	
Head guard installation capability	✓	
FOGS installation capability	✓	
Roller front sunscreen	✓	
Washable floor mat	✓	
Beacon ready	✓	
Cat Stick Steer		✓
Auxiliary relay		✓

<sup>\*</sup>Only for use with 360° visibility.

	Standard	Optional
CAT TECHNOLOGY		
Cat Product Link <sup>TM</sup>	✓	
Remote Flash	✓	
Remote Troubleshoot	✓	
Auto Hammer Stop	✓	
Work tool recognition	✓	
Work tool tracking**	✓	

ELECTRICAL SYSTEM		
Maintenance free battery	✓	
Centralized electrical disconnect switch	✓	
LED chassis light, left-hand/right-hand boom lights	<b>√</b>	
LED cab light		$\checkmark$
LED cab light with light cover and rain protector		✓
Programmable time-delay LED working lights	✓	
ENGINE		
Cat C3.6 single turbo diesel engine	✓	
Three selectable modes: Power, Smart, Eco	✓	
One-touch low idle with automatic engine speed control	✓	
Automatic engine shutdown	✓	
52° C (125° F) high-ambient cooling capacity without derate	✓	
–25° C (–13° F) cold start capability	✓	
Electric fuel priming pump	✓	
Variable speed fan	✓	
Single fuel filtration system	✓	
Sealed double element air filter with integrated pre-cleaner	<b>√</b>	

<sup>\*\*</sup>Requires PL161 attachment locator on work tool and Bluetooth receiver on machine.

(continued on next page)

# **315 Tunneling Standard and Optional Equipment**

## Standard and Optional Equipment (continued)

Standard and optional equipment may vary. Consult your Cat dealer for details.

	Standard	Optional
HYDRAULIC SYSTEM		
Boom and stick regeneration circuits	✓	
Automatic hydraulic oil warm up	✓	
Automatic two-speed travel	✓	
Electric main control valve	✓	
Boom and stick drift reduction valve	✓	
Boom lowering check valve	✓	
Stick lowering check valve	✓	
Swing drive, without fine swing control function	✓	
Electric boom snubber	✓	
SAFETY AND SECURITY		
Rear and right-side-view cameras		✓
360° visibility		✓
Ground level engine shutoff switch	✓	
Swing alarm		✓
Service platform with anti-skid plate and countersunk bolts	✓	
Signaling/warning horn	✓	
Inspection lighting		✓
SERVICE AND MAINTENANCE		
Grouped engine oil and fuel filters	✓	
Ground level engine oil dipstick	✓	
S·O·S <sup>SM</sup> sampling ports	✓	
Integrated vehicle health management system		<b>√</b>

	Standard	Optional
UNDERCARRIAGE AND STRUCTURES		
Standard undercarriage	✓	
500 mm (20") triple grouser track shoes	✓	
Grease lubricated track link	✓	
2500 mm (8'2") blade		✓
Center track guiding guards	✓	
HD bottom guards	✓	
HD travel motor guards	✓	
Swivel guard	✓	
2.53 mt (5,580 lb) counterweight	✓	
Tie-down points (ISO 15818:2017 compliant)	✓	

## **315 Tunneling Attachments**

#### **Dealer Installed Kits and Attachments**

Attachments may vary. Consult your Cat dealer for details.

#### CAB

- Left-hand and right-hand electrical pedal (two-way) for tool control
- Dual exit rear window kit
- Rain protector plus cab light cover
- Front windshield laminated glass (P5A glass, EU demolition regulation)
- Key fob (for use with Bluetooth receiver)

#### **GUARDS**

- FOGS (not compatible with cab light cover, rain protector)
- Mesh guard full front (not compatible with cab light cover, rain protector)
- · Mesh guard lower half front
- Full protecting vandalism guard

#### **SAFETY AND SECURITY**

• 76 mm (3") retractable seat belt

#### **OTHER ATTACHMENTS**

· Grease gun holder



基準適合

国土交通省 超低騒音型建設機械

For more complete information on Cat products, dealer services, and industry solutions, visit us on the web at www.cat.com

© 2022 Caterpillar All rights reserved

Materials and specifications are subject to change without notice. Featured machines in photos may include additional equipment. See your Cat dealer for available options.

CAT, CATERPILLAR, LET'S DO THE WORK, their respective logos, "Caterpillar Corporate Yellow," the "Power Edge" and Cat "Modern Hex" trade dress as well as corporate and product identity used herein, are trademarks of Caterpillar and may not be used without permission.

Based on the Labor, Safety and Health Laws in Japan, employer of small construction equipment are required to provide specific training for all operators on machines with machine weight less than 3 metric ton. For machines greater than 3 metric ton, operator needs to obtain operator license certification from a Government approved registered training school.

AEXQ2864-03 (09-2022) Replaces AEXQ2864-02 Build Number: 07D 315 Tunneling, Demolition, and Forestry Build Number: 07D (Japan)

